

Mobile Communications Research Group Tokyo Institute of Technology





Contents

Tokyo Institute of Technology	1
Mobile Communications Research Group	2

Laboratory Introduction and Annual Report 2009

Takada Laboratory	4
Araki-Sakaguchi Laboratory	14
Suzuki-Fukawa Laboratory	24
Contributions	34



TOKYO INSTITUTE OF TECHNOLOGY











Leading the world in science and technology, Tokyo Institute of Technology continues to evolve.

Tokyo Institute of Technology, or Tokyo Tech in short, was founded by the Japanese Government, Department of Education, as the Tokyo Vocatioanl Shool in 1881, and then renamed Tokyo Kogyo Daigaku (Tokyo Institute of Technology), in 1929. Following a brilliant history and tradition spanning over 126 years, Tokyo Institute of Technology continues to evolve as one of the world leading science and technology universities of the 21st century.

To be recognized as one of the world-class science and technology universities, Tokyo Tech fosters world-class graduates, develops new frontiers of world-class knowledge, and benefit society through transfer of knowledge by having:

- Three Undergraduate Schools: School of Science, School of Engineering, School of Bioscience and Biotechnology
- Graduate Schools: Graduate School of Science and Engineering, Graduate School of Bioscience and Biotechnology, Interdisciplinary Graduate School of Science and Engineering, Graduate School of Information Science and Engineering, Graduate School of Decision Science and Technology, and Graduate School of Innovation Management.
- Other Research Laboratories.

Tokyo Tech is committed to the following missions:

- 1. Producing world-class graduates
- 2. Creating world-class knowledge
- 3. Contributing to society through the utilization of knowledge

Tokyo Tech seeks to maintain the highest standard in its every mission.

(Information resources:http://www.titech.ac.jp/ and 2006 profile of Tokyo Institute of Technology.)



акүа тесн

Tokyo Tech Logo

The logo of Tokyo Institute of Technology was designed by Prof. Shinji HORI in 1948. The white portion represents the Japanese character "工", which is the first character of "Engineering (工業)", The black figure represents the Japanese character "大", which is the first character of "University (大学)", This figure also symbolizes a swallow, which has long been esteemed as a bird of luck in Japan.

Tokyo Tech Logo

"Tokyo Tech Pursuing Excellence" was adopted as a new strategic catchphrase with this logo in 2007. This strong message expresses our philosophy which is directed towards enhancing and strengthening our international reputation.

School Color

In 2004, Tokyo Tech resolved that its school color would be royal blue, the color that stands for advancement and evolution.

Mobile Communications Research Group

Mobile Communications Research Group (MCRG) of Tokyo Institute of Technology was established in 2001. The objective of the group is to conduct advanced research related to mobile communications.

Main laboratories of MCRG:
1. Signal Processing laboratory
(Staff: Prof. Hiroshi Suzuki, Associate Prof. Kazuhiko Fukawa, and Assistant Prof. Satoshi Suyama)
2. System laboratory
(Staff: Prof. Kiyomichi Araki, and Associate Prof. Kei Sakaguchi)
3. Propagation and Antenna laboratory
(Staff: Prof. Jun-ichi Takada, and Assistant Prof. Minseok Kim)

Our group conducts comprehensive research on the development of mobile communication systems covering a wide range of cutting edge technologies in the fields of antenna and propagation, transmission systems, hardware development and signal processing. The synergy in the group creates an ideal environment for cross-disciplinary discussions and tapping of expertise resulting in various notable joint projects and developments. Our group has a weekly seminar to share the latest research outcomes among internal laboratories and to gain insight on our research activities by inviting guest speakers.

An Open House is yearly organized to introduce our MCRG activities and build a network with external companies, institutes and organizations in the field of mobile communications. Distinguished speakers from both the academia and industry are invited to give key note speeches and lectures to contribute their views and visions for the future development of research in mobile communications.

In the 2009 Open House, five invited lectures were held and we would like to take this opportunity to express our thanks and appreciation to Prof. Hiroyuki MORIKAWA of



MCRG members

University of Tokyo, Mr. Motoya IWASAKI of NEC, Dr. Sean CAI of ZTE, Dr. Osamu KAGAMI of NTT, and Prof. Akira MATSUZAWA of Tokyo Tech for their valuable contributions to the Open House.

Visit our website at http://www.mcrg.ee.titech.ac.jp/



Laboratory Introduction & Annual Report 2009





Professor Jun-ichi TAKADA

was born in Tokyo, Japan, in 1964. He received the B.E., M.E., an D.E. degrees from the Tokyo Institute of Technology in 1987, 1989, and 1992 respectively. From 1992 to 1994, he was a Research Associate at Chiba University. From 1994 to 2006, he was an Associate Professor at the Tokyo Institute of Technology, where he has been a Professor since 2006. He was also a part time researcher in National Institute of Information and Communications Technology from 2003 to 2007. He is currently the co-chair of Special Interest Group on Body Communications in European COST Action 2100 "Pervasive Mobile & Ambient Wireless Communications," and assistant secretary of URSI Japan National Committee. His current research interests are wireless propagation and

channel modeling, cognitive radio, and application of wireless communication and information technology for regional/rural development. He is a member of IEEE, IEICE, ACES, ECTI Association Thailand, JASID.

Assistant Professor Minseok Kim

was born in Seoul, Republic of Korea. He received the B.S degree in Electrical Engineering from Hanyang University, Seoul, Korea, M.E. and Ph.D. degrees in Division of Electrical and Computer Yokohama National Engineering, University (YNU), Japan in 1999, 2002, and 2005, respectively. He was with a startup company from 2005 and has experienced H/W and S/W development of various embedded systems. He was also with YNU as a postdoctoral research fellow shortly in 2006. He joined Tokyo Institute of Technology (Tokyo Tech) as an assistant professor from July 2007. His research interests include digital signal processor implementation, radio propagation measurement, array processing, smart antenna system, software



defined radio/cognitive radio. Now he is most active in Body Area Network (BAN) channel modeling and spectrum sensing for cognitive radio networks. He is a member of IEEE and IEICE.



Assistant Professor Mir Ghoraishi



received his BSc. from Isfahan University of Technology, Esfahan, Iran, and his MSc. from Amirkabir University of Technology, Tehran, Iran, both in electrical engineering in 1993 and 1999 respectively. From 1993 to 1996 he worked for a hardware company as a service engineer and in 1999 started working as a research engineer in a major Telecom company but he soon received the admission for the PhD course from Tokyo Institute of Technology. From 1999 he is with the Tokyo Institute of Technology where after getting the PhD degree he was a senior researcher and then assistant professor from April 2009. From December 2009 his work is dedicated to the "Research and

Development Project for Expansion of Radio Spectrum Resources" of the Ministry of Internal Affairs and Communications, Japan, where he is responsible for the wireless channel analysis. His research interests are radio channel analysis and modeling, array signal processing, parameter estimation, positioning and tracking of wireless nodes and objects and adaptive and statistical signal processing. He has been an active member of the European Cooperation in Science and Technology, COST Action 273, and is representing Tokyo Tech in COST Action 2100. He is a member of IEEE, IEICE and EURASIP.

Members of Takada Laboratory



Recent Research Topics

Mobile Communication Systems

- o Channel Sounder Architecture for Microwave Broadband Mobile Communication Systems
- o Experimental Analysis and Modeling of Dual-Polarized MIMO Channel [29][31]
- o MIMO Channel Analysis for Outdoor Mricro Cell System at 3 Ghz-Band [32]
- o Analysis of the Radio Channel in Interaction to Vegetation [16]
- Body Area Network (BAN)
 - o Dynamic Channel Model for 4.5-Ghz On Body Propagation With Specific Actions [14][15]
 - o Channel Measurement using Network Analyzer in UHF band [47]
 - o Observation of Physical Mechanism of On-Body Channel Fluctuation [26]
 - o Motion Analysis of On-body Antennas for BAN Channel Modeling

Specific Wireless Systems

- Application of Reflection on Curved Surfaced and Roughness on Surface in Ray Tracking in Tunnel Propagation[66][69]
- o Double-Directional Channel Modeling using Spherical Harmonics

Channel Characterization and Modeling for Wireless Communication Systems Cognitive Radio Systems and Networks



- Radio Spectrum Management System for Emergency Radios in Post Disaster Scenario [62]
- Spectrum Sensing Techniques [28]
- Prototype Implementation with Open Source Software Defined Radio Platform using GNU radio and USRP (universal software radio peripherals) [44][65]

Fig1BAN Channel Measurement

Measurement and Signal Processing

- UWB Ranging [30]
- Remote Sensing of Heartbeat using Microwave
- Evaluation of EMC Semi Anechoic Chamber [61]
- Channel Estimation in MIMO Antenna Selection Systems [5]



Fig2. GNU Radio/USRP

ICT Applications for International Development

- ICT application for sustainable development of world heritage site of Luang Prabang, Lao PDR [38][10]
- ICT Applications for teacher training in rural schools of Mongolia



Fig.3 Heritage database



Fig.4 Local ICT center



Fig.5 VCD teacher training



Channel Sounder Architecture for Microwave Broadband Mobile Communication Systems

[This work is supported by "The research and development project for expansion of radio spectrum resources" of The Ministry of Internal Affairs and Communications, Japan.]

The ultimate goal of this project is to investigate the future broadband mobile communication system operating at microwave frequency. The project team consists of NTT DOCOMO, Tohoku University and Tokyo Tech. Takada Lab is responsible for the measurement and analysis of the propagation channel. For this purpose Takada Lab has been developing a channel sounder utilizing the software radio architecture, which is developed in Suzuki-Fukawa Lab, and array antennas.

The operating frequency is 11 GHz with a bandwidth of 400 MHz for the transmitter multitone signal. The channel sounder under development is operating with full MIMO in which each antenna is connected to individual transmitter or receiver module as is illustrated in Fig.6 below. This is in contrast with most existing channel sounders in which a single RF unit is shared in consecutive time-slots. The new sounder has a modular configuration. One transmitter or receiver unit consists of 4 to 8 RF ports, and multiple units can cooperate to one another in a scalable manner.

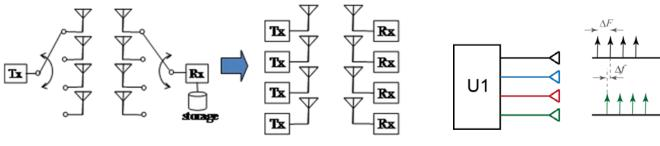


Fig.6 MIMO Channel Sounder Structure



Reference local signal is either shared among the units or generated by atomic oscillator for the synchronization. Clock timing and RF phase are calibrated whenever the unit is turned on. The first prototype consisting one transmitter unit and one receiver unit with each unit consisted of four RF ports. Before the over-the-air test utilizing dual-polarized antennas, baseband, RF and array antenna calibrations will be required. By the year of 2012, 24×24 MIMO software radio channel sounder is planned to be ready, and the field measurements in microcell and picocell are planned.

The proposed sounder utilizes frequency-division multiplexing (FDM) among the channels within a unit and time-division multiplexing (TDM) among the units. One TDM symbol consists of multitone signal with the length equal to inverse of the FDM tone separation and its cyclic prefix with the length longer than the maximum delay spread. This signal format is advantages over full FDM in the scalable format with respect to the change of the number of receiver units. It is noted that switching of the weights of all the transmitter units instead of just switching among the units is advantageous in TDM to increase the total transmission power proportional to the number of the units.

Body Area Network Channel Measurement and Modeling

Introduction

As response to the great interests among researchers to body area network (BAN) and high demands of this candidate technology especially in medical health-care, IEEE 802.15.6 working group has been established for BAN standardization. From the beginning, we have studied a statistical channel model at 4.5 GHz for dynamic scenarios [14, 15], and it has been approved as a standard reference channel model[*]. In channel models proposed so far, the effects of the body which is a most significant difference between the BAN and general wireless systems were characterized deterministically or stochastically. However, the models highly depend on the measurement condition, especially antenna. Hence it should be required to improve the flexibility of the model implementation as well as its accuracy and reliability. Our research aims at developing more flexible BAN channel model by antenna de-embedding and channel decompositions.

Decomposition of Antenna Effect from BAN Channels

Since some aspects of BAN channel were not characterized individually in the current standard model, this research tried to decompose those aspects by some approaches. Our initial results were presented the radiation pattern of on-body antenna at various body locations and effect of the antenna distance from the body surface, frequency and test subject dependencies. Further the effect of antenna rotation in the dynamic BAN was tried to be characterized by employing two-antenna holder with the result as shown in Fig. 8. More advanced study of on-body antenna movement was conducted by a set of motion capture equipment (Fig. 9). Now, we are challenging to model the effect of the body motion including the transmission distance, antenna rotation, and velocity to the BAN channel. The study will also be enhanced by using electromagnetic simulation tools.

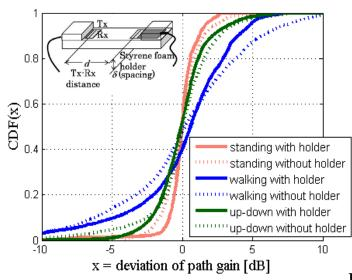
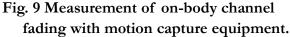


Fig. 8 Effect of antenna rotation was decomposed by two-antenna holder.



[*] M. KIM, etal., IEEE P802.15-08-0489-01-0006, Sept. 2008.





Smart Radio Challenge 2009: Radio Spectrum Management System for Emergency Radios in Post Disaster Scenario

Introduction

Smart Radio Challenge (www.radiochallenge.org) is a worldwide competition organized by Wireless Innovation forum (SDR Forum Version 2.0). In the 2009 challenge seven teams including a team from Takada Laboratory (Tokyo Tech) have been qualified for the final competition.

After a disaster like earthquake/ terrorist attacks in a metropolitan area, rescue operations must be quick and collaborative. Rescue teams setup their own emergency networks urgently. It is quite impossible to manually adjust the wireless channels inside the whole disaster area. A spectrum sensing network that detects the location and frequency of active emergency radios in the disaster area can help to avoid the interference among the rescue teams.

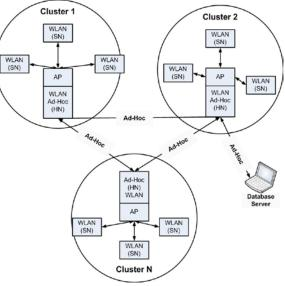


Fig.10 Cluster based Sensor Networks

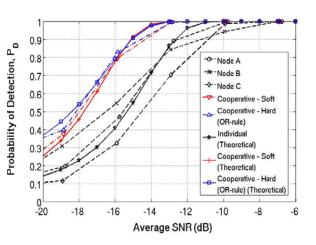
System Architecture

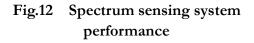
The System consists of five subsystems. 1) **Spectrum Sensing**, 2) **Modulation Recognition**, 3) **Geo-location**, 4) **Emitter Identification** and 5) **Database maintenance.** All these subsystems are individual research topic carried out by some of the members of Takada Laboratory. Integration of these subsystems is the final outcome of the research [62].

Following figures 11 and 12 show the performance of the Spectrum sensing using the USRP and GNU radio. Performances of both hard and soft cooperation have been tested for three USRP spectrum sensors.



Fig.11 Spectrum sensing system setup





Experimental Analysis and Modeling of Dual-Polarized MIMO Channel

Introduction

The Dual-polarized MIMO system is considered as a solution for the issue of MIMO system: increase of equipment size. However, how the transmitted polarized waves rotate through the channel is not yet thoroughly explored. The aim of this study is to clearly answer the following questions, based on the measurements in three different environments [29].

- Do the different polarization pairs suffer same path loss?

- What are the causal factors of depolarization in the environment?

Channel Measurements

Measurements were conducted in three different scenarios (two macrocell and one microcell scenario).

Results and Discussion

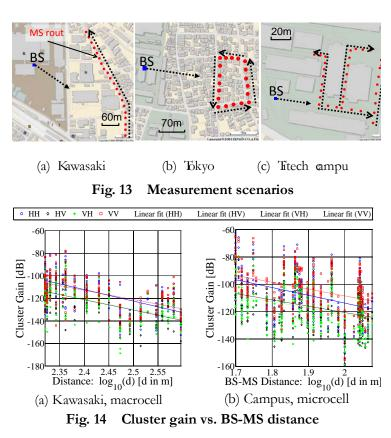
Microcell scenario

The power of horizontal transmission falls off faster than vertical transmission. This is due to the reflection from vertical building walls. Since the building canyon propagation is only the significant mechanism, the results are easy to understand from the theory.

Macrocell scenario

The decay factors of horizontal and vertical transmissions are almost same. The dominant propagation mechanisms are considered as over-rooftop diffraction and reflection from houses' walls. But the results do not much with this theory. The results imply that there are unknown but influential propagation mechanisms. Indeed, the powers from above and below the horizon are clearly different. **Conclusion**

This study focuses on understanding the depolarization mechanisms thorough the channel. The comparative analysis from three different scenarios indicated the existence of unknown but influential propagation mechanisms in the small urban Macrocell environment.

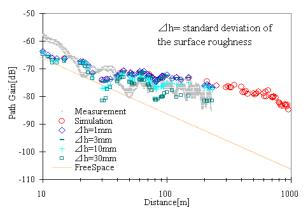




Modeling of Reflection on Curved Surface and Rough Surface in Ray Tracing for Tunnel Propagation Prediction

In ray tracing simulations, it is difficult to handle curved surfaces and edges. The approximation by dividing the curved surface into smaller flat plates is not so accurate if the size of smaller plates may not satisfy geometrical optics assumption, and the reflection point which satisfies Fermat's principle may not exist.

In this work, a new ray tracing method which models the reflection on the curved surface was implemented. Path gain simulation results are then



compared with measurements made inside an arched tunnel. Fig.15 Path gain results with the rough surface. Next, the effect of rough surface is introduced in the ray tracing simulation, and simulation results are compared with measurement data.

Double-directional channel model making use of spherical harmonics

In double-directional channel model, transmitting and receiving antennas, which are the parts of communication devices, can be de-embeded from wireless channel for antenna-independent propagation model. Conventionally, this modeling has been expressed as the superposition of plane waves around the antennas. However, the plane wave modeling is not always valid due to diffuse scattering, proximity of scatterer etc. This study investigates an alternative model expressed as finite sums of spherical harmonics at both antennas. Figure 16 shows an example of antenna radiation pattern vs number of spherical harmonics. In the similar manner, we are going to model the multipath channel expressed by spherical modes at both transmitter and receiver antennas.

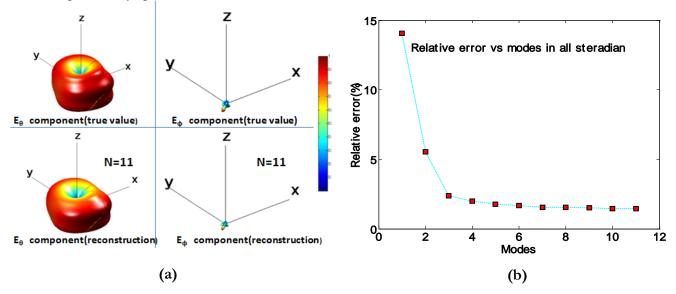
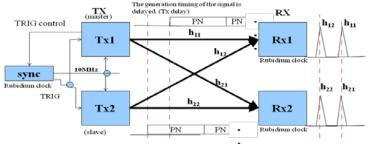
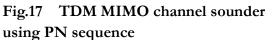


Fig.16 (a) Comparison the measured and reconstructed pattern at the number of a mode, (b) Relative Error VS N for measurement

Measured MIMO Channel Capacity in Outdoor Macro Cell at 3 GHz-Band

This study investigates the outdoor MIMO channel characteristics through the measurement using a 2×2 MIMO channel sounding system at the center frequency of 3.35 GHz in urban environment [32]. In this measurement system, the 9-stage PN signals are transmitted by controlling the transmission timing in each transmitter, and hence, the complex MIMO channel impulse responses can be obtained in spite of using same PN sequence in the receiver Fig. 17. From the measured MIMO channel matrix, we computed the channel capacity via singular value decomposition (SVD). The channel capacities are compared for line-of-sight (LOS) and non-line-of-sight (NLOS) environments, as well as for different antenna separation.





Analysis of the Radio Channel in Interaction to Vegetation (Joint Research with NTT DOCOMO)

This project aims at modeling the interaction of vegetation with the radio channel, specifically looks into *dispersive effects* of this interaction. We have accomplished a channel sounding campaign with a MIMO-OFDM channel sounder at 2.2 GHz in a densely vegetated area. Primary results indicate the radio waves penetrate well into the vegetation but the penetrated path is dispersed in space [16]. The dispersion of the received radio waves in azimuth as well as in the delay is analyzed by computing the mean and standard deviation of the azimuth-of-arrival and excess-delay in several transmitter antenna heights.

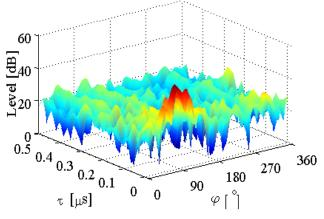


Fig.18 Received Signal Dispersed in Delay and Azimuth

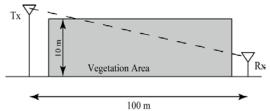


Fig.19 Measurement Scenario



Fig.20 Sample of the Foliage



Introduction of GIS to Promote Sustainable Development of World Heritage Site: Luang Prabang, Lao PDR

Introduction

GIS (Geographical Information System) is a system which captures, stores, analyzes, manages and presents data which are linked to geo locations. Poor planning of GIS can lead to failure cases due to high expenses and lack of human resources. Luang Prabang of Lao PDR (Figure 21 and 22), a World Heritage site, is facing rapid building construction due to high increase of tourists and development pressure. In collaboration with Local Heritage Department (Department of Patrimoine Luang Prabang, DPL) we are going to develop a feasible GIS prototype to analyze the impact caused by the change of constructions on the historical urban landscape [38]. The trend and severity of illegal construction in the past is highlighted in Figure 23.



Fig.21 Map of Luang Prabang Source: Texas University Larary, 2007



Fig.22 Luang Prabang Landscape Soure: ICT Center, 2006

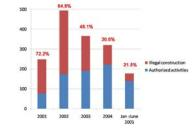


Fig.23 Rate of illegal construction Soure: MdP Construction report (2001-2005)

Development of GIS Prototype

Feasible introduction of GIS is essential to effectively reflect local needs and continuously utilized by local officials. Needs assessment was conducted to study the needs local from 11 government departments and identified the crucial components to be incorporated into the prototype (Figure 24). One of the major challenges faced is the adequate and updated data on the buildings built. Hence, current work in developing prototype is to build databases for authorized and unauthorized buildings. The buildings are monitored in accordance preservation regulations.



Fig.24 Pre-requisite for development of GIS prototype Source: JASID 19th Confecence, 2008

ARAKI-SAKAGUCHI LABORATORY



Professor Kiyomichi Araki

Prof. Araki (left) was born in 1949. He received the B.S. degree in electrical engineering from Saitama University, in 1971, and the M.S. and Ph.D. degrees in physical electronics both from Tokyo Institute of Technology in 1973 and 1978 respectively. In 1973-1975, and 1978-1985, he was a Research Associate at Tokyo Institute of Technology, and in 1985-1995 he was an Associate Professor at Saitama University. In 1979-1980 and 1993-1994 he was a visiting research scholar at University of Texas, Austin and University of Illinois, Urbana, respectively. Since 1995 he has been a Professor at Tokyo Institute of Technology. His research interests are in information security, coding theory, communication theory, ferrite devices, RF circuit theory, electromagnetic theory, software defined radio, array signal processing, UWB technologies, wireless channel modeling and so on. Prof. Araki is a member of IEEE, IEE of Japan, Information Society of Japan and fellow of IEICE.



Associate Professor Kei Sakaguchi

Assoc. Prof. Sakaguchi (right) was born in Osaka, Japan, on November 27, 1973. He received the B.E. degree in electrical and computer engineering from Nagoya Institute of Technology, Japan, in 1996, and the M.E. degree in information processing and the Ph.D. degrees in electrical & electronic engineering both from Tokyo Institute of Technology, Japan, in 1998 and 2006, respectively. In 2000-2008, he was an Assistant Professor at Tokyo Institute of Technology, and from 2008, he has been an Associate Professor at the same university. He received the Young Engineer Awards both from IEICE and IEEE AP-S Japan chapter in 2001 and 2002 respectively, and Outstanding Paper Award both from SDR Forum and IEICE in 2004 and 2005, respectively and Tutorial Paper Award from IEICE communication Society in 2006. His current research interests are in MIMO propagation measurement, MIMO communication system, distributed MIMO network, and cognitive radio. Assoc. Prof. Sakaguchi is a member of IEICE and IEEE.



ARAKI-SAKAGUCHI LABORATORY

"Mobile Communications System Laboratory"

RESEARCH AGENDA

Digital RF

Nonlinear Distortion in Power Amplifiers (p. 16) Direct Sampling Mixers (p. 17)

RF – MIMO

MIMO Front-end and MIMO Antennas (p. 18) Single-user and Multi-user MIMO (p. 19)

Distributed MIMO

MIMO Two-way Relay Networks (p.20) Performance of MIMO Relay Networks (p. 21) Wireless Smart Grid (p. 22) Base Station Cooperation MIMO (p. 23)

SYSTEM DEVELOPMENT

Digital RF


CMOS Implementations of Direct Sampling Mixer

RF – MIMO

4x4 MIMO fading simulator for LTE, Mobile Wi-MAX, and 802.11n W-LAN

Distributed MIMO Prototype hardware for MIMO relay networks at 950 MHz band LTE and LTE-Advanced Simulators

The TokyoTech Mobile Communications System Laboratory was established in 1995 by Prof. Araki. Since 2008, the laboratory has been co-led by Assoc. Prof. Kei Sakaguchi. <u>www.mobile.ee.titech.ac.jp</u>

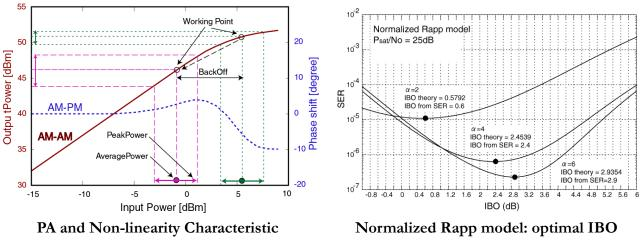


Source

Nonlinear Distortion in Power Amplifiers

Performance evaluation of 16QAM under PA Nonlinear Distortion [29]

We investigate the performance of 16QAM in the presence of nonlinear amplifiers. We propose a detection method named as max-min-point method which is the best method among methods using orthogonal boundaries for decision. We also provide a flow to find optimal Input Back-Off (IBO) point under minimum SER criterion considering various kind of power amplifier nonlinear models.



PA

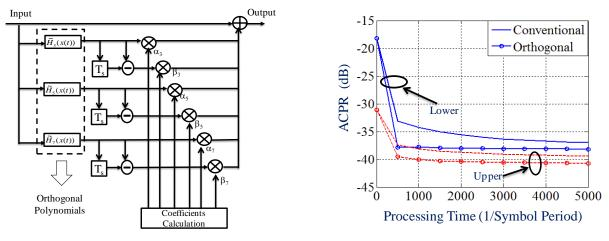
Distortions

OFDM

in

Compensation for Nonlinear Communication Systems [6], [30]

We present a novel predistorter design using a set of orthogonal polynomials to increase the convergence speed and the compensation quality. Because OFDM signals are approximately complex Gaussian distributed, the complex Hermite polynomials which have a closed-form expression can be used as a set of orthogonal polynomials for OFDM signals. A differential envelope model is adopted in the predistorter design to compensate nonlinear PAs with memory effects. This model is superior to other predistorter models in parameter number to calculate. We inspect the proposed predistorter performance by using an OFDM signal referred to the IEEE 802.11a WLAN standard. Simulation results show that the proposed predistorter is efficient in compensating memory PAs. It is also demonstrated that the proposal acquires a faster convergence speed and a better compensation effect than conventional predistorters



Proposed predistorter design

Convergence performance

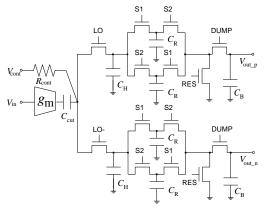


Direct Sampling Mixers

Characteristic improvement of Direct Sampling Mixer [8], [20]

Recently, RF circuits have been migrated to deep-submicron CMOS processes. The Direct Sampling

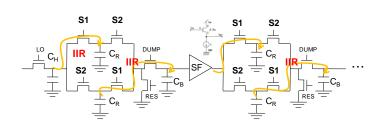
Mixer (DSM) is friendly with CMOS technology since it consists of MOS switches and capacitors. Moreover, DSM is one of essential elements in Software Defined Radio (SDR) receiver. Down-conversion and finite-impulse-response (FIR) anti-aliasing filtering are done by charge-sampling along with decimation. Infinite-impulse response (IIR) channel selection filtering is provided by charge sharing in a discrete charge domain. These operations are reconfigurable, and can reduce power consumption and cost of manufacturing in SDR receiver. In other words, DSM is appropriate for the SDR receiver. However, there are still some problems. We have improved them in several ways.



Direct Sampling Mixer

Design of Complex Pole Switched Capacitor Networks with Active Elements

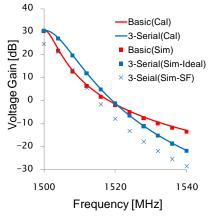
A serialized structure of switched capacitor networks in the DSM is proposed. Utilizing this structure with active elements, source followers, we can obtain higher order filtering which enables wider bandwidth. Therefore, an excellent attenuation characteristic against adjacent blockers can be achieved.



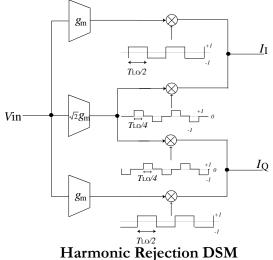
Serialized Direct Sampling Mixer

Design and Measurement of Harmonic Rejection Direct Sampling Mixer

When DSM is utilized in multi-standard receivers for channel selection, interference can be caused by signals at odd multiple frequencies of the desired signal. We propose a novel structure for DSM including harmonic rejection with pseudo-sinusoidal pulses and show the measured result of a test-chip we implemented in TSMC 0.18µm process. Around 20 dB higher 3rd HRR was achieved.



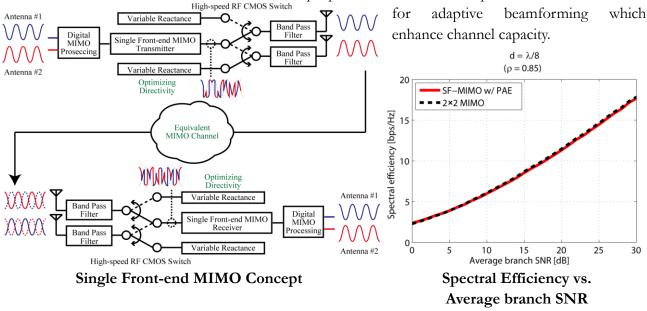
Frequency Characteristic



MIMO Front-end and MIMO Antennas

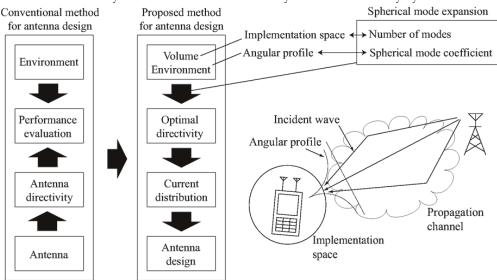
Single Front-end MIMO with Parasitic Antenna Elements [33]

MIMO system requires transceivers at each antenna branches and low spatial correlation environment. Therefore, conventional architecture of MIMO transceivers doesn't realize miniaturization of terminal and reduction of RF circuit cost. We propose a novel architecture realizing single RF front-end for reduction of RF circuit cost. Furthermore, the proposed architecture uses parasitic antenna elements



Design of Diversity Antenna Directivity based on Spherical Mode Expansion [7]

We propose a new array antenna design scheme to achieve best performance under a given propagation environment. For that purpose, Spherical Mode Expansion (SME) of antenna directivity is introduced. In SME, an electrical and magnetic field is expanded into orthogonal spherical wave functions with their weights of Spherical Mode Coefficients (SMCs). In a fixed size or volume of array antenna, the number of effective SMCs to be radiated from the volume is limited. Therefore, optimal antenna directivity in a given volume of array antenna can be achieved by designing limited SMCs. Our research is design of antenna directivity based on SME for SISO system and diversity system.



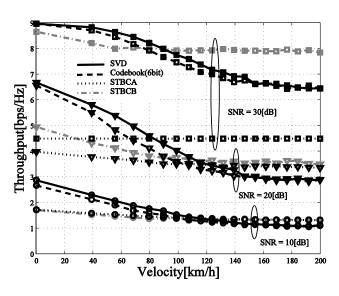
Spherical Mode Expansion - based diversity antenna design

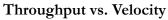


Single-user and Multi-user MIMO

Performance Comparison between Open Loop and Closed Loop MIMO-OFDM Schemes in Cellular Environment

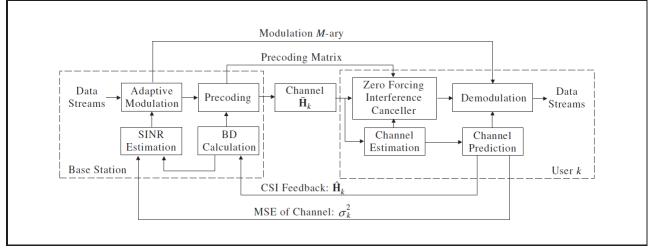
We consider Multiple-Input Multiple-Output (MIMO) systems by the existence of channel state information (CSI) feedback. SVD-MIMO (Singular Value Decomposition) system is the optimal User Single (SU) MIMO transmission by means of transmit (Tx) and receive (Rx) beamforming based on the knowledge of the CSI both at the transmitter and receiver. In practical systems, the performance is degraded due to quantization of feedback information and the time variation of the wireless channel, causing the CSI to be outdated. We analyze the various trade-offs of performance of SU MIMO precoding systems with realistic MIMO parameters.





Robust Design for Multiuser Block Diagonalization MIMO Downlink System with CSI Feedback Delay [10]

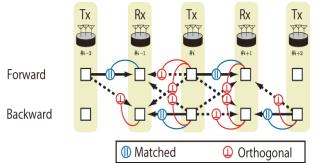
For a system with multiple antenna users, block diagonalization (BD) is a technique, where multiuser interference can be completely canceled. To realize BD, the base station should accurately know the CSI of users. However, the CSI fed back to the base station becomes outdated due to the time-varying nature of the channels. Channel prediction is an efficient approach to combat the performance degradation due to feedback delay in single user MIMO system, but in a BD system, the multiuser interference still remains. We analyzed the effects of imperfect CSI caused by feedback delay on BD MIMO downlink system with channel prediction. We also propose a robust scheme for this.



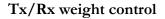
System design for robust multiuser block-diagonalization

MIMO Two-way Relay Networks

The MIMO two-way relay (MTR) is a topology we have proposed to realize highly efficient multi-hop relay networks. In a MIMO two-way relay network, the transmit and receive weights at the relay nodes are aligned to remove the intercell interference from the adjacent nodes. The weights are also aligned at the receiver to match with the desired transmitted signals. We also propose network coding schemes to the MIMO Two-way relay to further increase the capacity of the forward and backward flows. [1], [5]



Inter-stream interference is eliminated by Tx/Rx weight control, which results in high spectral efficiency.

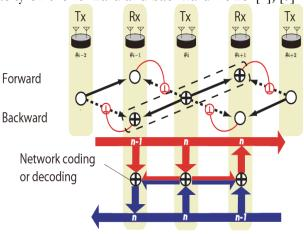


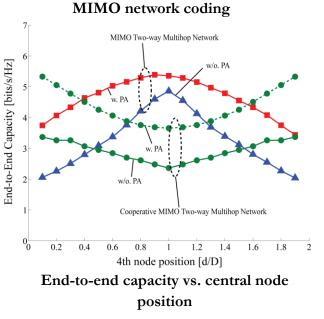
Power Allocation vs. cooperative relaying for MTR [9], [34]

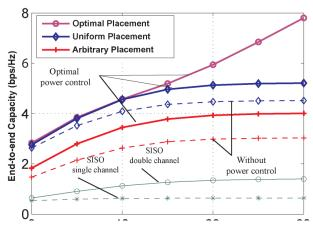
Previous works in MIMO two-way relay network have focused on a uniform topology of the relay nodes. However such a topology rarely exists in a practical situation. In a non-uniform topology, the end-to-end network capacity degrades severely due to the bottleneck link caused by uneven SNR. To combat this problem, we propose several schemes: power allocation and cooperative relaying.

Optimal Routing and Power Allocation in MTR [21]

MIMO two-way relaying can enable highly efficient multihop networks. We analyzed the effect of the routing, i.e. relay locations, on the network performance of such wireless networks assuming an optimal power allocation. We then modeled and solved the joint optimization of node placement and power allocation using a geometric programming framework. Our results showed a significant capacity gain of the optimal placement at high SNR. Also, it achieved a large power reduction although the optimization did explicitly minimize the not total power consumption.







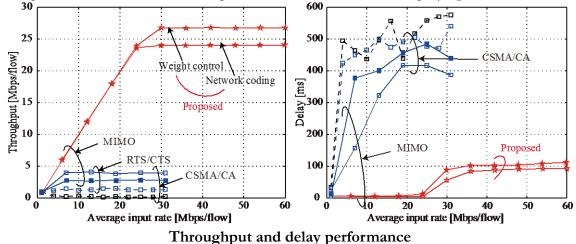
End-to-end capacity vs. Max Tx. Power



Performance of MIMO Relay Networks

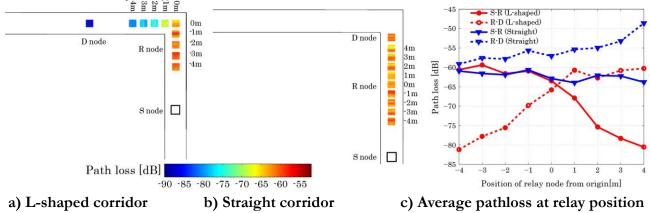
Wireless mesh network performance: MIMO two-way relay vs. CSMA/CA based protocols [12], [35]

IEEE 802.11 Medium Access Control (MAC) is considered as the standard MAC for the current generation of wireless networks. While simple to use and efficient for local one-hop transmission, 802.11 MAC does not scale to higher size networks and presents a serious loss of performance in terms of delay, fairness and most critically, throughput. In this research, we consider the MIMO two-way multi-hop relay as a PHY/MAC cross-layer design protocol for mesh network. We implemented network simulators and provided details about the architecture of the network simulators including packet format, frame format, retransmission mechanism. Network performance of the proposed protocol was evaluated in comparison with mesh networks employing CSMA/CA.



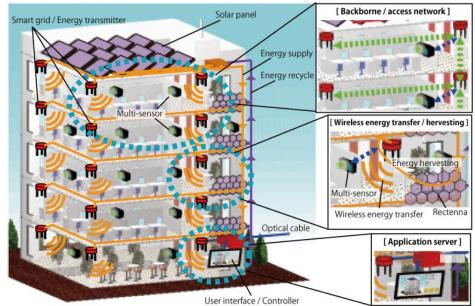
Propagation Measurement of MIMO Relay Network in Strong Shadowing Indoor Environment at 5 GHz Band [17], [22]

The problem of shadowing caused by the obstacles degrades the performance of wireless communication systems. Relaying technique is one of the solutions to deal with this problem. We conducted MIMO wideband propagation measurements in an L-shaped corridor with various relay positions where shadowing is dominant. In order to study how shadowing degrades the signal strength, measurements were also done in straight corridor, where shadowing can be neglected. Analysis results shows the benefits of relay technique in a realistic shadowing environment and the optimum position for relay node can be determined. Furthermore, the performance of various relaying schemes including decode-and-forward, two-way relay network employing network coding and cooperative relay schemes are also evaluated by using the measurement data.



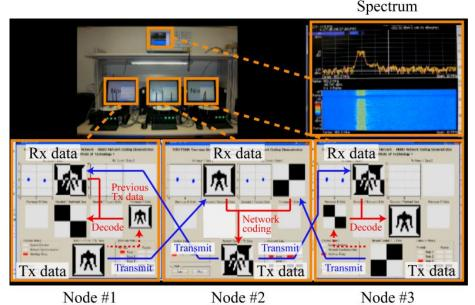
Wireless Smart Grid

[41] We propose a wireless grid in which wireless sensor network technology, RFID, and smart mesh networks are combined. The building control system is shown in the figure below as an application of smart grid. This system consists in sensor nodes which have wireless energy battery, and mesh networks which have wireless energy transmission and data relay functions. By using the wireless smart grid, multiple of sensors and controller can work without battery. Furthermore, scalable and high reliable wireless network can be realized by high data rate and high reliable relay functions of smart mesh networks such as MIMO mesh networks.



Building control system by wireless grid Prototype Hardware for Wireless Smart Grid [15, 37-39]

In the MIMO mesh networks, MIMO beam-forming or network coding are used for interference cancel and flow multiplexing. We are developing prototype hardware for MIMO mesh networks at the 950MHz band. The figure below shows an overview of MIMO two-way multi-hop relay network.

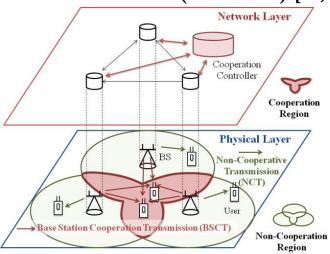


MIMO two-way multi-hop relay network demonstrator with MIMO network coding using 950MHz band

Base Station Cooperation MIMO



Communication quality degradation at cell-edge areas is an important problem in conventional cellular systems. Base station cooperation (BSC) has been considered to solve the cell-edge problem by coordinating the transmissions However, between BSs. BSC requires а high-speed backhaul bandwidth and increases the complexity in the user scheduling. FBSC-CN is a cellular network in which a combination of non-cooperative transmission (NCT) and BSC BSC Transmission (BSCT) is performed in order



MCRG

to achieve the gains both at the cell-inner and cell-edge with limited complexity. FBSC-CN gives the better spectral efficiency and requires less backhaul bandwidth than full BSC MIMO.

User Combination Selection Method for Base Station Cooperation Multi-user MIMO (MU-MIMO) [24, 25]

The performance improvement through BSC-MU-MIMO depends on the combination of selected user locations. We propose user combination selection from the aspects of both statistical and instantaneous characteristics of propagation channels in order to reduce user selection complexity.

Theoretical Analysis of Base Station Cooperation MIMO Channel by Using Eigenvalue Theory [19, 40]

We develop a theoretical analysis of BSC-MIMO using eigenvalues of Wishart matrix. The distributions of the eigenvalues considering unbalanced pathloss are obtained and the average channel capacity of BSC-MIMO by using these distributions are derived.

Partial Protection Coordinated Beamforming for LTE-Advanced [23]

Coordinated Beamforming (CB) is a category of coordinated multi-point schemes for LTE-Advanced, where there is no requirement of tight base station synchronization or exchange of user data. In conventional CB, MIMO precoding is performed to form full spatial nulls in the direction of other-cell users to eliminate intercell-interference. However, the spatial nulls limit the spatial diversity to the in-cell user which lead to relatively low throughputs when the other cell user is far from the in-cell user. We have developed partial protection coordinated beamforming (PPCB), in which partial spatial nulls are formed to limit the maximum interference power to UEs of cooperating cells, while MIMO transmission is performed to in-cell UEs. PPCB was shown to give improvements in throughput over conventional null-beamforming under an LTE-advanced simulation scenario.

Deterioration of capacity due to propagation delay difference in Base Station Cooperation [31]

Propagation delay difference between BS and mobile station (MS), inter-symbol interference and inter-carrier interference degrade channel capacity in spite of OFDM symbol with Guard Interval. In this research, a method to determine reception at MS when signals are simultaneously transmitted from different BSs is proposed, and the research also studies channel capacity degradation with respect to the ideal case without propagation delay.



web site: http://www.radio.ss.titech.ac.jp/

Professor Hiroshi Suzuki

received the B.S. degree in electrical engineering, the M.S. degree in physical electronics, and the Dr. Eng. Degree in electrical and electronics engineering, all from the Tokyo Institute of Technology, Tokyo, in 1972, 1974, and 1986, respectively. He joined the Electrical Communication Laboratories, Nippon Telegraph and Telephone Corporation (NTT), Japan, in 1974. He was engaged in research on devices in millimeter-wave regions. Since 1978, he has been engaged in fundamental and developmental researchers on digital mobile communication systems. He was an Executive Research Engineer in the Research and Development Department, NTT Mobile Communications Network, Inc. (NTT DoCoMo) from 1992 to 1996. Since September 1996, he has been a Professor at the Tokyo Institute of Technology. He is currently interested in various applications of the adaptive signal processing to radio signal transmission: adaptive arrays, multiuser detection, interference canceling, and MIMO-OFDM for future advanced multiple access communication systems. Prof. Suzuki is a member the Institute of Electronics, Information, and Communication Engineers (IEICE) of Japan, and of IEEE. He received the Paper Award in 1995, 2007, and 2009 the award of Fellow in 2006, and the Achievement Award in 2009 from IEICE.

Associate Professor Kazuhiko Fukawa

received the B.S. and M.S. degrees in physics, and the Dr. Eng. degree in electrical and electronics engineering, all from Tokvo Institute of Technology, Tokyo, Japan, in 1985, 1987, and 1999 respectively. He joined Nippon Telegraph and Telephone Corporation (NTT), Japan, in 1987. Since then, he has been engaged in research on digital mobile radio communication systems and applications of the adaptive signal processing, adaptive equalization, interference including cancellation, and adaptive arrays. He was a Senior Engineer Research at NTT Mobile Communications Network Inc. (NTT DoCoMo), from 1994 to 2000. Since April 2000, he has been an Associate Professor at the Tokyo Institute of Technology. Prof. Fukawa is a member of IEEE and the Institute of Electronics, Information and Communication Engineers (IEICE) of Japan. He received the Paper Award in 1995, 2007, and 2009, and the Achievement Award in 2009 from IEICE.







Assistant Professor Satoshi Suyama

received the B.S. degree in electrical and electronic engineering and the M.S. degree in information processing from Tokyo Institute of Technology, Tokyo, Japan, in 1999 and 2001, respectively. Since 2001, he has been an Assistant Professor in the Department of Communications and Integrated Systems at the Tokyo Institute of Technology. He is currently interested in various applications of the adaptive signal processing to radio signaling: turbo equalization, interference cancellation, and channel estimation for OFDM, MC-CDMA, and MIMO-OFDM. He is also interested in FPGA and DSP based simulators for radio signal processing. Prof. Suyama is a member of the Institute of Electronics, Information, and Communication Engineers (IEICE) of Japan. He received the Young Researchers' Award from the IEICE in 2005, and the Best Paper Award from the European Microwave Week (EuWiT) in 2009.

Our Research Interests

At Suzuki-Fukawa laboratory, we have been conducting both fundamental and applied researches involving signal processing techniques for mobile communications. Recently, we have focused on transmission systems, especially MIMO-OFDM, multiple access, modulation and demodulation schemes for cognitive radio, and RF circuit impairment compensation techniques. Below is a detailed list of our research topics in recent five years.

Research Topics in Recent Five Years

Transmission System

- MIMO detection and CSI estimation
 - Suboptimal MLD
 - EM algorithm with factor graphs
 - MMSE detection avoiding noise
 - Enhancement [8]
 - Adaptive blind method for heterogeneous streams
 - Soft decision-directed channel
 - estimation (SDCE) [1]

- MIMO-OFDM system optimization

- BER improvement
 Subcarrier phase hopping (SPH)
 Minimum BER (MBER) precoding [2]
- PAPR reduction
 - Block diagonalization with selected mapping (BD-SLM) [9], [15], [18]
 Partial transmit sequence (PTS)
- Joint BER and PAPR improvement - SPH-SLM
 - Eigenmode transmission with PAPR reduction [6], [19]
- Relaying system improvement
 Amplify-and-Forward (AF) / Decodeand-Forward (DF) switching

Multiple Access

- Interference mitigation
 - Spatial filtering [3]
 - MBER precoding for cochannel interference environment

- Access scheme

- IDMA with iterative detection [11], [12], [17], [23]
- Random packet collision resolution [13], [16]

Modulation and Demodulation for Cognitive Radio

- Gaussian multicarrier (GMC)
- SSB

RF Impairment Compensation

- Phase noise compensation [4], [5], [7], [10], [20], [21], [24]
- I/Q imbalance compensation
- Real zero coherent detection

In-House Simulator Design and Implementation

- FPGA on-board system simulators [14]
- 4x4 MIMO fading simulators

In this report, we will present some of the above research topics that have been recently presented at international conferences or accepted for publication in international journals.

Decision-Directed Phase Noise Compensation for Milimeter-Wave Single Carrier Transmission Systems with Frequency-Domain Equalization [7]

Wireless personal area network (WPAN) systems in the 60-GHz millimeter-wave band have been extensively studied, and the 60-GHz WPAN standardization in IEEE 802.15.3c investigates single carrier (SC) transmission employing frequency-domain equalization (FDE), which is called SC-FDE. Moreover, single-chip RF-CMOS ICs based on the silicon (Si) technology for the 60-GHz WPAN transceiver have been developed to lower power consumption and cost. However, the relatively large phase noise from the phase locked loop (PLL) synthesizer occurs. SC-FDE suffers from severe performance degradation



due to the phase noise. This is because it is difficult to compensate the phase noise for SC-FDE before FDE, and the phase noise in the FFT severely degrades the post-FFT received signal. A combination of decision-feedback equalization and phase noise compensation for SC transmission has been investigated, however it cannot be directly applied to SC-FDE. On the other hand, decision-directed phase noise compensation (DD-PNC) for the OFDM transmission has been proposed, and it can compensate relatively large phase noise. Thus, we propose a SC-FDE receiver employing DD-PNC that can cope with multipath delay and phase noise for the 60-GHz SC transmission.

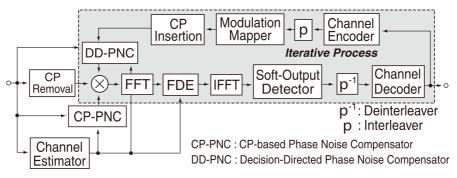


Fig. 1 SC-FDE receiver employing DD-PNC

Fig. 1 shows a block diagram of the proposed SC-FDE receiver employing DD-PNC. The receiver iterates the phase noise compensation and signal detection by exploiting an output of the channel decoder. In an initial process, a channel estimator first estimates a channel impulse response by using the preamble, and then a cyclic prefix (CP) based phase noise compensator (CP-PNC) removes the phase noise from the time-domain received signal by using CP of the Golay code and the channel estimates. After FFT converts the compensated received signal into the frequency-domain one, the MMSE-based FDE is performed, and then the equalized output is transformed into the time-domain signal by IFFT. Next, the soft-output detector provides soft decision from the equalized signal, and after deinterleaving the soft decisions, a soft-decision Viterbi decoding is performed. If a decision error is detected from the decoded bits, the receiver shifts the initial process to an iterative process.

In the iterative process, the receiver first generates a transmitted signal replica from the decoded bits. Next, DD-PNC recursively estimates the phase noise by the one-tap least-mean-square (LMS) algorithm using the replica, and then it removes the estimate from the time-domain received signal. After that, the coherent detection is also conducted for the compensated signal. The receiver repeats the iterative process until the number of iterations exceeds a predetermined threshold or no decision error is detected.

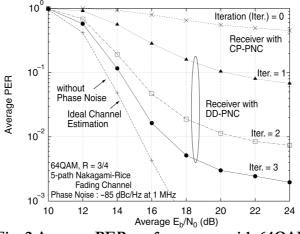


Fig. 2 Average PER performance with 64QAM

Computer simulations following the IEEE 802.15.3c standard were conducted to verify the effectiveness of the proposed receiver. When the phase noise level is -85 dBc/Hz, average packet error rate (PER) performance is shown in **Fig. 2**. For comparison, PER of the SC-FDE receiver with ideal channel estimation under the phase-noise-free condition was also plotted (ideal performance). **Fig. 2** demonstrates that the phase noise severely degrades PER of the receiver with CP-PNC, and that PER cannot reach 10^{-1} even in the high E_b/N_0 region. On the other hand, the proposed receiver with DD-PNC can achieve PER = 10^{-2} at the E_b/N_0 = 16.8 dB, and it can reduce the E_b/N_0 degradation from the ideal performance to 1.4 dB.

PAPR Reduction Methods for Eigenmode MIMO-OFDM Transmission [6]

In mobile communications, MIMO-OFDM can achieve excellent transmission performance over multipath fading channels by the OFDM technique, and can realize space division multiplexing (SDM) using multiple transmit and receive antennas. On the other hand, the transmitted signal has high peak-to-average power ratio (PAPR) because of OFDM characteristics. In the eigenmode MIMO-OFDM transmission that performs linear precoding using CSI, conventional PAPR reduction methods cannot be employed because they disturb the linear precoding. We propose PAPR reduction methods for the eigenmode MIMO-OFDM. The proposed methods, which are referred to as eigenmode transmission SLM (EM-SLM) and eigenmode transmission PTS (EM-PTS), perform a phase shift for PAPR reduction not to affect the eigenmode channels by the linear precoding.

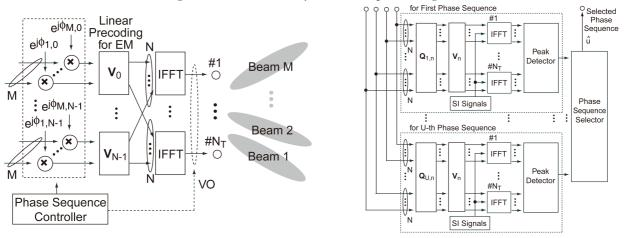


Fig. 3 EM-SLM

Fig. 4 Phase sequence controller for EM-SLM

The basic configuration of EM-SLM is shown in **Fig. 3**. EM-SLM first performs a phase shift for the modulation signal. After the linear precoding, IFFT converts the precoded modulation signals into a time-domain signal. This configuration can perfectly maintain the precoding effect because any phase shift by EM-SLM does not affect the EM channels at all. Moreover, phase shift to the modulation signals is carried out by using the selected phase sequence. In addition, side information (SI) on the selected phase sequence is modulated into SI-bearing (SI) signals. The configuration of the phase sequence controller for EM-SLM is shown in **Fig. 4**. It parallel calculates the instantaneous power of the transmitted signals during one OFDM symbol. Then, by comparing the U peak powers which are generated from the U phase sequences, the best phase sequence that minimizes the peak power is selected. We also proposes an enhanced version of EM-SLM using the conventional PTS technique for OFDM, which is referred to as EM-PTS, to reduce the numerical complexity of EM-SLM. The conventional PTS performs the phase shifts for the time-domain signals by employing the same phase



shift over some subcarriers in SLM. Moreover, similarly to the conventional PTS, all the subcarriers are divided into B blocks, and the same phase shift in the each block is used. **Fig. 5** shows a block diagram of the EM-PTS transmitter. The process until the modulation signal mapper is the same as that of the EM-SLM transmitter. After that, it carries out the linear precoding, and divides the precoded modulation signals into the B blocks. Then, IFFT generates a time-domain signal of each block, and the time-domain signals of the B blocks are fed into the phase sequence controller. Next, the phase sequence controller selects from the U phase sequences the phase sequence that minimizes the peak power. Finally, the transmitter performs the phase shift corresponding to the selected phase sequence for the time-domain signal of each block, and generates the transmitted signal at each antenna by combining the time-domain signals of the B blocks and a time-domain signal into which IFFT converts the SI signals. Therefore, the EM-PTS transmitter reduces the complexity over the EM-SLM.

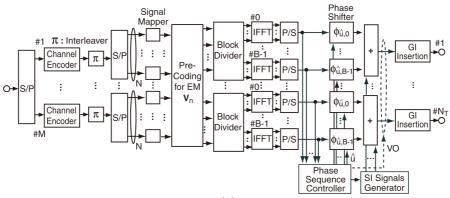
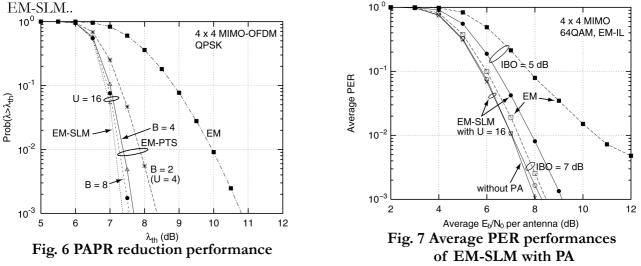


Fig. 5 EM-PTS transmitter

Computer simulations following the 5 GHz-wireless LAN standard were conducted to verify the effectiveness of EM-SLM and EM-PTS in MIMO-OFDM transmission. **Fig. 6** shows the PAPR reduction performance of the low-complexity EM-PTS transmitter with U = 16. It can also reduce PAPR, and the PAPR degradation against EM-SLM at CCDF = 10^{-3} is limited to 1.0 dB, 0.3 dB, and 0.2 dB, when B = 2, 4, and 8, respectively. On the other hand, EM-PTS can reduce the complexity to B/(U + 1) times as much as that of EM-SLM, and with B = 4, U = 16, the complexity becomes almost 1/4 of EM-SLM.



To evaluate the influence of the nonlinear distortion, PER performances of EM-SLM with 64QAM were investigated. The results are shown in **Fig. 7**. It can be seen that with the input backoff (IBO) = 5 dB, the normal EM suffers from the nonlinear distortion by power amplifier (PA), while EM-SLM with U = 16 can limit E_b/N_0 degradation at PER = 10^{-2} to 0.9 dB, and it can gain 2.7 dB in comparison with EM by the PAPR reduction effect.

Low-complexity Algorithm for Log Likelihood Ratio in Coded MIMO-OFDM Communications [8]

Multiple-input multiple-output (MIMO) orthogonal frequency division multiplexing (OFDM) is one of the most promising techniques for future mobile communications because it can efficiently use the spectrum and improve the system capacity. The optimal signal detection for coded MIMO-OFDM systems is based on the maximum a posteriori (MAP) criterion, and requires a prohibitive amount of computational complexity.

To reduce such complexity, an iterative receiver based on the turbo principle can improve reliability of signal detection by exchanging log likelihood ratios (LLRs) of coded bits between soft demodulator and soft channel decoder parts. For obtaining an approximate LLR, the soft demodulator needs to search for a pair of transmitted signal candidates that can maximize the log likelihood function under a constraint that a coded bit be either one or zero. However, this search needs to calculate the log likelihood function for all the transmitted signal candidates, which still requires a large amount of complexity.

To solve such a problem, low-complexity algorithms that simplify the maximum likelihood detection (MLD). The conventional method employs a low-complexity algorithm in order to find the transmitted signal candidate that maximizes the log likelihood function, that is the maximum likelihood sequence (MLS). Then, the method applies another low-complexity algorithm in order to find the transmitted signal candidate that maximizes the log likelihood function under a constraint that a coded bit be inverse to that of the estimated MLS, which is referred to as inverse-bit MLS (IB-MLS). Thus, this conventional method needs to apply the low-complexity algorithm for all the coded bits so as to find IB-MLSs, which requires high complexity. We propose a low-complexity algorithm that can efficiently find MLS and IB-MLS. The proposed algorithm simultaneously searches for MLS and IB-MLS in directions of the noise enhancement with the minimum mean-square error (MMSE) detection as a starting point.

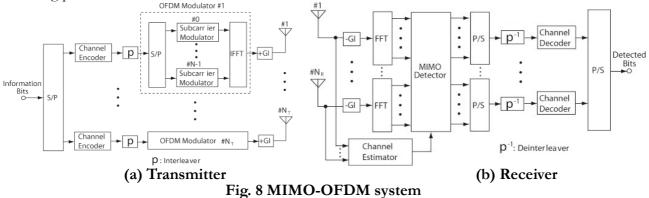


Fig. 8 (a) shows a block diagram of a MIMO-OFDM transmitter with N_T transmit antennas. An information bit sequence is divided into N_T parallel streams. Then each stream is fed into a channel encoder followed by an interleaver. The resultant coded bit sequence is passed into an OFDM modulator that generates OFDM signals having N subcarriers with the guard interval (GI). The OFDM signals are up-converted into RF signals and transmitted. **Fig. 8 (b)** shows a block diagram of a MIMO-OFDM receiver with N_R ($N_R \le N_T$) receive antennas. Signals received by the N_R antennas are down-converted and signal components corresponding to GI are removed. Each fast Fourier transform (FFT) processor extracts N subcarrier signals from the resultant signals. Using the subcarrier signals and channel frequency responses estimated by a channel estimator, a MIMO detector generates LLRs of the coded bits which are passed into a respective deinterleaver followed by a channel decoder. Each channel decoder performs channel decoding and provides detected bits.



The proposed algorithm searches for MLS and IB-MLS simultaneously, and thus is expected to reduce the complexity more drastically. First, this algorithm performs the MMSE detection that requires a very small amount of complexity. The MMSE detection calculates an inverse matrix for obtaining its weight matrix and enhances the noise in directions of eigenvectors having large eigenvalues of the inverse matrix. Thus, decision errors by the MMSE detection are likely to occur in the directions of such eigenvectors. Considering this phenomenon, the proposed algorithms searches for MLS in the directions of the noise enhancement with the MMSE detection as a starting point. Note that IB-MLS can exist in the other directions owing to the intentional decision errors. Therefore, the algorithm searches for MLS and IB-MLS in the directions of plural eigenvectors having considerable eigenvalues. This point is a major difference between the proposed algorithm and the conventional ones. In addition, these conventional algorithms aim to search for only MLS.

Computer simulations were conducted to verify performance of the proposed algorithm. As a conventional algorithm, stream cancelling method (SCM) was also evaluated. SCM is indicated by D_1 - D_2 , where D_1 and D_2 are the low-complexity algorithms which estimate MLS and IB-MLS, respectively. As D_1 and D_2 , the sphere decoding (SD) and the MMSE detection (MMSE) were selected. In addition, we consider the one-dimensional search in the direction of the eigenvector having the largest eigenvalue with the MMSE detection as a starting point, which is indicated by PM. Furthermore, the performance of LLR calculation by MLD were evaluated as a theoretical lower bound. The following simulations assumed that the channel estimation is ideal, and set ζ and N_P to $-1 + 10^{-3}$ and 2, of which validity was justified by another simulation.

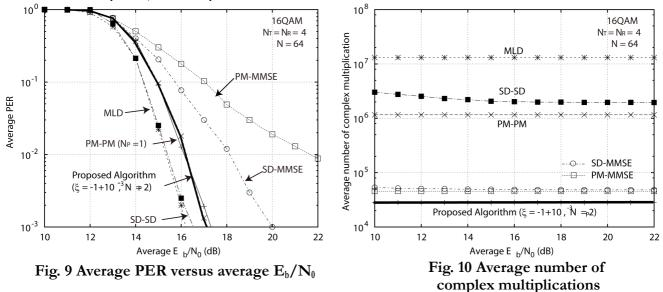


Fig. 9 shows E_b/N_0 average packet error rate (PER) performances of the proposed and conventional algorithms. Average PER of SD-SD is almost the same as that of MLD while average PER of the proposed algorithm is slightly inferior to that of MLD. To achieve average PER of 10^{-3} , the proposed algorithm requires 3.0 dB less E_b/N_0 than SD-MMSE and 1.0 dB more E_b/N_0 than MLD. **Fig. 10** shows the average number of complex multiplications per subcarrier which the proposed and conventional algorithms require. The proposed algorithm needs much less complexity than MLD and SD-SD, which outperform the proposed algorithm. This algorithm can achieve the lowest complexity of all the algorithms and reduce the complexity to about 0.2% of that of MLD.

Precoding Technique for Minimizing BER of MIMO-OFDM System Employing MLD under Multicell Co-channel Interference [2]

MIMO-OFDM downlink transmission adopted in the mobile communication system is required to use the same frequency channel over closely located cells. This causes mobile stations (MSs), especially ones at cell edges, to suffer co-channel interference (CCI) from more than one base stations (BSs), and thus degrades the overall performance of the system. To overcome this problem, downlink multicell CCI mitigation techniques are necessary. The CCI mitigation techniques can be classified in terms of the interaction between BSs; cooperative and non-cooperative types. The cooperative type assumes that all BSs can obtain channel state information (CSI), even that of different cells, and they can be jointly optimized to mitigate CCI. Although the cooperative CCI mitigation technique can be regarded as the optimal solution for combatting CCI, it is not feasible in practice. Moreover, the requirement of the real time joint optimization among all BSs is still highly difficult to fulfill.

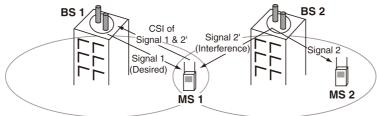


Fig. 11 Downlink system in a multicell environment.

Typically, non-cooperative CCI mitigation techniques perform preprocessing on the transmitted signal using linear precoders. We propose a linear precoder for the noncooperative multicell CCI environment as shown in **Fig. 11** in order to minimize a BER upper bound of the maximum likelihood detector (MLD). Since there is no cooperation among BSs, it is assumed that information on the interference is estimated at the MS and then fed back to the desired BS for the precoder. The proposed precoder exploits the statistical property of CCI to cope with CCI in a multicell environment. **Fig. 12** shows the **(a)** a transmitter and **(b)** a receiver of the MIMO-OFDM system corresponding to BS1 and MS1 in **Fig. 11**, respectively. A precoder that can minimize the BER upper bound of MLD under a non-cooperative downlink multicell CCI environment has been proposed. The upper bound is derived from the pairwise error probability (PEP) which is averaged with respect to the CCI plus noise, and the optimization of the precoding parameters employs the steepest descent algorithm under a transmit power constraint.

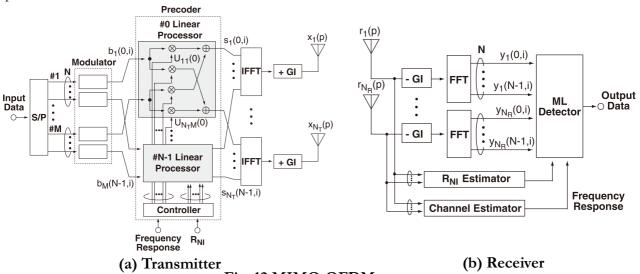


Fig. 12 MIMO-OFDM system.



Computer simulations of an uncoded MIMO-OFDM system in the downlink two-cell environment were conducted to verify the effectiveness of the proposed precoding method. For comparison, performances of non-precoded, eigenmode, and MMSE precoded MIMO-OFDM systems were also evaluated. **Figure 12** shows average BER performances with the average SIR of 20 dB. Note that both the non-precoded systems outperform the eigenmode and MMSE precoded transmissions because the former can exploit the spatial diversity from the MIMO channel more effectively than the latter in the uncoded system with CCI being not severe. It can also be observed that the eigenmode outperforms the MMSE precoder at low SNR but its performance degrades at high SNR. This is because at low SNR, adaptive modulation coding (AMC) of the eigenmode alleviates the use of severely degraded subchannels, and thus outperforms the MMSE precoder which attempts to use all subchannels. On the other hand, at high SNR, the limited number of AMC modes of the eigenmode results in worse performance than that of the MMSE precoder.

Figure 13 shows the average BER performance versus average SIR with average SNR of 16 dB. It can be seen that the eigenmode transmission outperforms the non-precoded system when average SIR < 10 dB but becomes inferior to the non-precoded system when CCI diminishes. This is because at large amount of CCI, the eigenmode transmission combined with AMC can mitigate CCI more effectively than MLD of the non-precoded system. On the other hand, when CCI diminishes, the non-precoded system with MLD can exploit the spatial diversity more effectively than the eigenmode transmission. The MMSE precoder operates similarly to the non-precoded system with optimal MLD at low SIR and its performance converges to the CCI-free performance as SIR increases. Evidently from this figure, the proposed MBER precoding method can improve the BER performance more significantly than any other transmission schemes regardless of the average SIR.

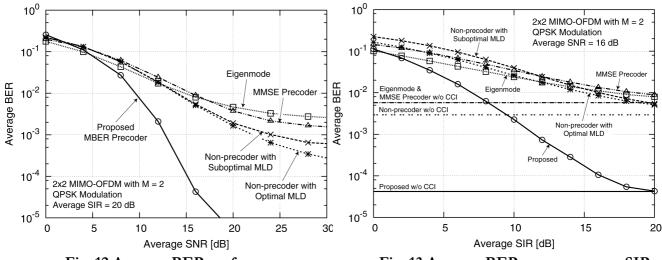


Fig. 12 Average BER performance

Fig. 13 Average BER versus average SIR

CONTRIBUTIONS

TAKADA LAB

Transactions and Letters

[1] Y. Kishiki and J. Takada, "Applicable Range of Geometrical Optics and Introduction of Complex Radar Cross Section for Microcell Propagation Simulation," IEICE Trans Commun., vol. J92-B, no.2, pp.438-445, Feb. 2009 (in Japanese).

[2] N. Katayama, K. Takizawa, T. Aoyagi, J. Takada, H.-B. Li, and R. Kohno, "Channel Model on Various Frequency Bands for Wearable Body Area Network," IEICE Trans. Commun., vol. E92-B, no.2, pp. 418-424, Feb. 2009.

[3] M. Ghoraishi, J. Takada, and T. Imai, "Radio Wave Scattering from Lampposts in Microcell Urban Mobile Propagation Channel," ECTI Trans. Electrical Engineering, Electronics and Communications, vol. 7, no. 1, pp. 14-20, Feb. 2009.

[4] G. S. Ching, M. Ghoraishi, M. Landmann, N. Lertsirisopon, J. Takada, T. Imai, I. Sameda, and H. Sakamoto, "Wideband Polarimetric Directional Propagation Channel Analysis inside an Arched Tunnel," IEEE Trans. Antennas Propagat., vol. 57, no. 3, pp. 760-767, Mar. 2009.

[5] Y. Naruse, and J. Takada, "Iterative Channel Estimation in MIMO Antenna Selection Systems for Correlated Gauss-Markov Model," IEICE Trans. Commun., vol. E92-B, no. 3, pp. 922-932, Mar. 2009.
[6] A. Desoki, J. Takada, and I. Hagiwara, "Efficient Array Design Algorithm for Wide-Band Application of the MUltiple SIgnal Classification Algorithm," Acoustical Science and Technology, vol. 30, no. 3, pp. 187-198, Mar. 2009.

[7] M. Kim, J. Takada, T. Ando and R. Soma, "Real-Time Propagation Measurement System and Scattering Object Identification by 3-D Visualization by using VRML for ETC System," EURASIP J. Wireless Commun. Network., vol. 2009, ID 131576, 2009.

[8] K. Sivasondhivat, J. Takada, I. Ida, and Y. Oishi, "Polarimetric Kronecker Separability and Deterministic Double Directional Channel Modeling in a Urban Macrocellular Environment," EURASIP J. Wireless Commun. Network., vol. 2009, ID 715403, 2009.

[9] L. Materum, J. Takada, I. Ida, and Y. Oishi, "A Comparison of Selected Multipath-Distance Measures in the Clustering of MIMO Propagation Channel Data," EURASIP J. Wireless Commun. Network., vol. 2009, ID 804021, 2009.

[10] P. Cherntanomwong, J. Takada, and H. Tsuji, "Interpolating Measured Signal Subspace in Constructing a Database for Location Fingerprint Technique," IEICE Trans. Commun., vol. E92-B, no. 9, pp. 2922-2930, Sept. 2009.

[11] S. Promwong, and J. Takada, "Evaluation of Ultra Wideband Impulse Radio Transmission Performance for Wireless PAN," Journal of the Japan Society of Applied Electromagnetics and Mechanics, vol. 17 supplement, Sept. 2009.

[12] P. Keowsawat, C. Phongcharoenpanich, S. Kosulvit, J. Takada, and M. Krairiksh, "Mutual Information of MIMO System in a Corridor Environment Based on Double Directional Channel Measurement," Journal of Electromagnetic Waves and Applications, vol. 23, no. 8-9, pp. 1221-1233, 2009.

[13] A. Desoki, J. Takada, and I. Hagiwara, "Finite samples resampling for accurate wideband array processing," Acoustic Science and Technology, vol. 30, no. 6, pp.417-428, 2009.

[14] M. Kim, and J. Takada, "Statistical Model for 4.5-GHz Narrowband On-Body Propagation Channel with Specific Actions," IEEE Antennas Wireless Propagat. Lett., vol. 8, pp. 1250-1254, 2009.

[15] B. Zhen, M. Kim, J. Takada, and R. Kohno, "Characterization and Modeling of Dynamic On-Body Propagation at 4.5 GHz," IEEE Antennas Wireless Propagat. Lett., vol. 8, pp. 1263-1267, 2009.

International Conferences

[16] C. Phakasoum, J. Takada, M. Ghoraishi, K. Kitao, and T. Imai, "Experimental Study of Frequency Characteristics and Spatial Characteristics of Propagation through Foliage," 1st AUN/Seed-Net Electrical and Electronics Engineering Region Conference - 2009 International Symposium on Multimedia and Communication Technology (ISMAC 2009), Feb. 2009.

[17] Y. Konishi, L. Materum, M. Ghoraishi, J. Takada, I. Ida, and Y. Oishi, "Multipath Cluster Polarization Characteristics of a Small Urban MIMO Macrocell," COST 2100 7th Management Committee Meeting, TD(09)737, Feb. 2009.

[18]M. Ghoraishi, G. S. Ching, N. Lertsirisopon, J. Takada, A. Nishihara, T. Imai, and K. Kitao, "Polar directional characteristics of the urban mobile propagation channel at 2.2 GHz," 3rd European Conference on Antennas and Propagation (EuCAP 2009), pp. 892-896, March 2009.

[19] K. Haneda, K. Takizawa, J. Takada, M. Dashti, and P. Vainikainen, "Performance Evaluation of Threshold-Based UWB Ranging Methods - Leading



Edge vs. Search Back -," 3rd European Conference on Antennas and Propagation (EuCAP 2009), pp. 3673-3677, March 2009.

[20] T. Aoyagi, K. Takizawa, T. Kobayashi, J. Takada, and R. Kohno, "Development of a WBAN Channel Model for Capsule Endoscopy," 2009 IEEE International Symposium on Antennas and Propagation, June 2009.

[21] M. Kim, and J. Takada, "Experimental Investigation and Modeling of Shadow Fading by Human Movement on Body Surface Propagation Channel," 2009 IEEE International Symposium on Antennas and Propagation, June 2009.

[22] K. Takizawa, T. Aoyagi, H.-B. Li, J. Takada, T. Kobayashi, and R. Kohno, "Path Loss and Power Delay Profile Channel Models for Wireless Body Area Networks," 2009 IEEE International Symposium on Antennas and Propagation, June 2009.

[23] K. Haneda, J. Takada, K. Takizawa, and P. Vainikainen, "A Delay Domain Pathloss Model for Ultra Wideband Ranging," 2009 IEEE International Symposium on Antennas and Propagation, June 2009.

[24] K. Haneda, J. Takada, K. Takizawa, and P. Vainikainen, "Ultrawideband Spatio-Temporal Area Propagation Measurements and Modeling," 2009 IEEE International Conference on Ultra-Wideband, pp. 326-331, Sept. 2009.

[25] S. Promwong, and J. Takada, "Evaluation of Waveform Distortion due to Antennas on Free Space Transmission in Ultra Wideband Impulse Radio," International Symposium on Wireless Personal Multimedia Communications (WPMC '09), Sept. 2009.

[26] Iswandi, M. Kim, Y. Terao and J. Takada, "Observation of Physical Mechanism of On-Body Channel Fluctuation," International Symposium on Wireless Personal Multimedia Communications (WPMC '09), Sept. 2009 (Invited).

[27] T. Sakata, A. Yamamoto, K. Ogawa, and J. Takada, "MIMO Channel Capacity Measurement in the Presence of Spatial Clusters Using a Fading Emulator," IEEE Personal, Indoor and Mobile Radio Communications Symposium 2009, Sept. 2009.

[28] M. Kim, and J. Takada, "Efficient Multi-channel Wideband Spectrum Sensing Technique Using Filter Bank," IEEE Personal, Indoor and Mobile Radio Communications Symposium 2009, Sept. 2009.

[29] Y. Konishi, L. Materum, J. Takada, I. Ida, and Y. Oishi, "Polarization Characteristics of MIMO System: Measurement, Modeling and Statistical Validation," IEEE Personal, Indoor and Mobile Radio Communications Symposium 2009, Sept. 2009.
[30] M. Dashti, M. Ghoraishi, and J. Takada, "Optimum Threshold for Ranging Based on ToA Estimation Error Analysis," IEEE Personal, Indoor

and Mobile Radio Communications Symposium 2009, Sept. 2009.

[31] L. Materum, J. Takada, I. Ida, and Y. Oishi, "Polarimetric Beamforming Comparison of the Multipath Clusterization of ML Estimates and the Measurement Data of a MIMO Macrocell Channel," IEEE Personal, Indoor and Mobile Radio Communications Symposium 2009, Sept. 2009.

[32] T. Kan, R. Funada, J. Wang, H. Harada, and J. Takada, "MIMO channel capacity of a measured radio channel of Outdoor Macro Cellular Systems at 3GHz-band," IEEE Vehicular Technology Conference 2009 Fall, Sept. 2009.

[33] A. Yamamoto, S. Tsutomu, T. Hayashi, K. Ogawa, J. Nielsen, G. F. Pedersen, J. Takada, and K. Sakaguchi, "MIMO Performance Evaluation in a Street Microcell Using a Spatial Fading Emulator in Comparison with a Radio Propagation Test," COST 2100 9th Management Committee Meeting, TD(09)912, Sept. 2009.

[34] T. Sakata, A. Yamamoto, T. Hayashi, K. Ogawa, Y. Okano, J. Takada, and K. Sakaguchi, "Throughput measurement of MIMO array on WLAN IEEE 802.11n System Using a RF-controlled Spatial Fading Emulator," COST 2100 9th Management Committee Meeting, TD(09)920, Sept. 2009.

[35] M. Dashti, T. Laitinen, M. Ghoraishi, K. Haneda, J. Takada, and P. Vainikainen, "Influence of Antenna Radiation Pattern on Accuracy of ToA Estimation," COST 2100 9th Management Committee Meeting, TD(09)942, Sept. 2009.

[36] J. Takada, T. Teshirogi, T. Kawamura, A. Yamamoto, T. Sakuma, Y. Kimura, and Y. Nago, "Total Radiated Power Measurement for Antenna Integrated Radios Using a Spheroidal Coupler," COST 2100 9th Management Committee Meeting, TD(09)954, Sept. 2009.

[37] K. Haneda, J. Takada, K. Takizawa, and P. Vainikainen, "Ultrawideband Spatio-Temporal Area Propagation Measurements and Modeling," COST 2100 9th Management Committee Meeting, TD(09)955, Sept. 2009.

[38] S. Yamaguchi, J. Takada and C. Leong, "Application of ICT and GIS Use in Sustainable Development in Luang Prabang, Lao PDR," UNESCO-ICCROM Asian Academy for Heritage Management Conference (AAHM 2009), Dec. 2009.

Domestic Conference

[39] M. Kim, Y. Terao, and J. Takada, "Statistical Property of Path Gain in Dynamic BAN Channel," IEICE Technical Committee on Medical Information and Communication Technology Meeting, MICT2008-19, Jan. 2009. [40] K. Takizawa, T. Aoyagi, M. Homan, L. Hamada, S. Ishigami, J. Takada, T. Kobayashi, and R. Kohno, "Measurement of Path Loss using Liquid Phantom for Implant WBAN," IEICE Technical Committee on Medical Information and Communication Technology Meeting, MICT2008-21, Jan. 2009 (in Japanese).

[41] T. Aoyagi, K. Takizawa, T. Kobayashi, J. Takada, and R. Kohno, "Measurement of Path Loss and Development of Channel Model based on EM Simulation for Implant WBAN," IEICE Technical Committee on Medical Information and Communication Technology Meeting, MICT2008-23, Jan. 2009.

[42] S. M. Khadka, M. Kim, J. Takada, "Practical Detection Issues of Spectrum Sensing for Cognitive Radio System," IEICE Technical Report, SR2008-85, Jan. 2009.

[43] M. Ghoraishi, G. S. Ching, J. Takada, A. Nishihara, T. Imai, and Koshiro Kitao, "Analysis of the Propagation Mechanisms in Streets with Different Directions in Urban Mobile Radio Channels," IEICE Technical Report, AP2008-190, Feb. 2009.

[44] M. Gahadza, M. Kim, J. Takada, "Implementation of a Channel Sounder using GNU Radio Opensource SDR Platform," IEICE Technical Report, SR2008-94, March 2009.

[45] J. Naganawa, M. Kim, J. Takada, "Spectrum Sensing Technique using polyphase DFT Filter Bank for Cognitive Radios," IEICE Technical Report, SR2008-101, March 2009

[46] Md. A. Rahman, K. M. Ahmed, and J. Takada, "An Energy Efficient MAC Protocol for Densely Deployed Wireless Sensor Networks," IEICE Technical Report, RCS2008-265, March 2009.

[47] Y. Terao, M. Kim and J. Takada, "Narrow BAN Channel Measurement at UHF bands," IEICE Technical Report, MICT2009-8, Tokyo, Apr. 2009 (in Japanese).

[48] Y. Konishi, L Materum, M. Ghoraishi, J. Takada, I. Ida, and Y. Oishi, "Polarization Characteristics of a Small Urban MIMO Macrocell," IEICE Technical Report, MW2008-191, Mar. 2009.

[49] E. F. Shafiei, and J. Takada, "Impact of Angular Power Spectrum on the Diversity Antenna Gain of Mobile Terminal," IEICE Technical Report, MW2008-192, Mar. 2009.

[50] N. Lertsirisopon, G. S. Ching, M. Ghoraishi, J. Takada, I. Ida, and Y. Oishi, "Polarization Characteristics of Directional Channel in the Microcell Scenario," URSI-F Japanese Committee Meeting, no. 532, Mar. 2009.

[51] K. Kouzou, S. Akihiro, and J. Takada, "Distance Measurement in Tunnel Using Two-Tone Secondary Radar," 2009 IEICE General Conference B-1-8, Mar. 2009 (in Japanese). [52] M. Dashti, M. Ghoraishi, J. Takada, K. Haneda, and K. Takizawa, "Path-loss Based Threshold for UWB Ranging," 2009 IEICE General Conference, B-1-29, Mar. 2009.

[53] J. Takada, "Double Directional Channel Sounding," 2009 IEICE General Conference, BP-1-3, Mar. 2009 (invited) (in Japanese).

[54] K. Takizawa, T. Aoyagi, H.-B. Li, J. Takada, T. Kobayashi, and R. Kohno, "Wearable Channel Models Based on Measured Channel Responses by using Practical Antennas," 2009 IEICE General Conference, BS-1-3, Mar. 2009 (in Japanese).

[55] M. Kim, and J. Takada, "Investigation of Channel Coherency on Dynamic Body Surface Propagation with Human Movement," 2009 IEICE General Conference, BS-1-6, Mar. 2009.

[56] T. Aoyagi, K. Takizawa, T. Kobayashi, J. Takada, and R. Kohno, "Construction of a WBAN Channel Model for Capsule Endoscopy," 2009 IEICE General Conference, BS-1-7, Mar. 2009 (in Japanese).

[57] J. Takada, "Multipath angular spread estimation from power spatial correlation," URSI-F meeting, no. 533, Apr. 2009 (in Japanese).

[58] Y. Terao, M. Kim, and J. Takada, "Narrow BAN Channel Measurement at UHF bands", IEICE Technical Report, MICT2009-8, Tokyo, Apr. 2009 (in Japanese).

[59] T. Kan, R. Funada, J. Wang, H. Harada, and J. Takada, "Measurements of Outdoor MIMO Propagation for 3GHz-band Macro Cellular Systems", IEICE Technical Report, RCS2009-5, May 2009.

[60] J. Naganawa, M. Kim, and J. Takada, "Multichannel Spectrum Sensing using Polyphase DFT Filter Bank for Opportunistic Cognitive Radios," IEICE Technical Report, SR2009-19, May 2009.

[61] K. Priandana, J. Takada, M. Hirose, S. Kurokawa, and M. Ameya, "Study of Semi-Anechoic Chamber Evaluation by Array Signal Processing," IEE Technical Committee Meeting on Instrumentation and Measurement, IM-09-36, June 2009.

[62] Md. A. Rahman, S. Khadka, Iswandi, G. Mutsawashe, A. Haniz, M. Kim, and J. Takada, "Design and implementation of a Cognitive Radio Based Emergency Sensor Network in Disaster Area," IEICE Technical Report, SR2009-27, July 2009.

[63] J. Takada, "Dynamic Spectrum Access and Interference Problem", IEICE Technical Report, SR2009-36, July 2009 (in Japanese).

[64] A. Haniz, M. Kim, and J. Takada, "Demonstration of Multichannel Spectrum Sensing using Polyphase DFT Filter Bank for Opportunistic Cognitive Radios," 11th DSPS Educator meeting, Sept. 2009.

[65] Md. A. Rahman, S. Khadka, Iswandi, M. Gahadza, A. Haniz, M. Kim, and J. Takada, "Development of Spectrum Sensing System with GNU Radio and USRP to Detect Emergency



Radios," IEICE Technical Report, SR2009-57, Sendai, Oct. 2009.

Contribution for Standardization

[66] Y. Kishiki, J. Takada, G. S. Ching, M. Kawamura, H. Asano, H. Nakajima, H. Takao, F. Uesaka, and S. Matsunaga, "Analysis of propagation inside an arched tunnel using ray tracing simulation," 2009 IEICE Society Conference, B-1-13, Sept. 2009 (in Japanese).

[67] J. Takada, "Future Trend in Wireless Systems: Perspective of wireless facility," 2009 IEICE Society Conference, BT-6-1, Sept. 2009 (invited).

[68] J. Takada, H. Takao, Y. Sugihara, S. Matsunaga, F. Uesaka, Y. Maejima and Y. Ishitsuka, "Measurement of propagation characteristics in a tunnel for 4.9 GHz Wireless LAN," URSI-F meeting, no. 539, Nov. 2009 (in Japanese)

[69] Y. Kishiki, J. Takada, N. Lertsirisopon, G, S, Ching, M. Kawamura, H. Takao, Y Sugihara, S. Matsunaga and F. Uesaka, "Analysis of propagation inside an arched tunnel using ray tracing simulation," URSI-F meeting, no.539, Nov. 2009 (in Japanese)

[70] J. Takada, S. Yamaguchi, and C. Leong, "GIS Development in World Heritage Sites in Developing Countries - Prevent from becoming 'Heritage in Danger': Case of Luang Prabang, Lao PDR," JASID 20th National Conference, Nov. 2009.

[71] J. Takada, "Double Directional Channel -Measurements and Data Analysis, Stochastic Modeling and Deterministic Prediction," 2009 Microwave Workshop and Exhibition (MWE 2009), Nov. 2009 (invited).

[72] Y. Konishi, L. Materum, J. Takada, I. Ida and Y. Oishi, "Experimental Analysis of Dual-polarized MIMO systems in Small Urban Macrocell Environments," IEICE Technical Report, RCS2009-139, Nov. 2009 (in Japanese

ARAKI-SAKAGUCHI LAB

Transactions and Letters

[1] G. K. Tran, K. Sakaguchi, F. Ono, K. Araki, "2D MIMO network coding with inter-route interference cancellation," IEICE Trans. Commun., Vol. E92-B, No. 12, pp. 3665-3675, Dec. 2009.

[2] G. K. Tran, N. D. Dao, K. Sakaguchi, K. Araki, H. Iwai, T. Sakata, K. Ogawa, "Performance analysis of MIMO schemes in residential home environment via wideband MIMO propagation measurement," IEICE Trans. Commun., Vol.E93-A, No.4, Apr. 2010 (accepted).

[3] K. Leng, K. Sakaguchi and K. ARAKI, "Performance evaluation of wireless sensor network based on MIMO relaying channel capacity," IEICE Trans. Commun., E92.B (2009), No. 10, pp. 3166-3173, Oct. 2009.

[4] K. Leng, K. Sakaguchi and K. Araki, "Topology design and performance evaluation of wireless sensor network based on MIMO channel capacity," IEICE Trans. Commun., E93.B, No. 1, pp. 22-28, Jan. 2010.
[5] F. Ono, K. Sakaguchi, "STBC MIMO network coding for bi-directional multi-hop relay networks," IEICE Trans. Commun., E92-B No. 12, Dec. 2009.

International Conferences

[6] Y. Zhang, K. Araki, "A novel analysis of predicting nonlinear distortions in power amplifier for a complex Gaussian process," Proc. Korea-Japan Microwave Conference, Apr. 2009.

[7] M. Iwabuchi, M. Arai, K. Sakaguchi and K. Araki, "Matched antenna design based on spherical mode expansion", Proc. Int. Symp. Antennas and Propagation (ISAP), Thailand, Oct. 20-23 2009.

[8] H. Shiozaki, T. Nasu, K. Araki, "Design and measurement of harmonic rejection direct sampling mixer," Asia-Pacific Microwave Conf. (APMC), Singapore, pp. 293-296, Dec. 2009.

[9] J. Lee, T.G. Khanh, K. Sakaguchi and K. Araki, "Power allocation for MIMO two-way relay network" Proc. IEEE Int. Conf. on Info., Commun. and Sig. Proc., (ICICS). 2009, pp. 1-5.

[10] Y. Chang and K. Araki, "Robust design for multiuser block diagonalization MIMO downlink System with CSI feedback delay," Proc. IEEE Personal, Indoor Mobile Radio Commun. (PIMRC '09), G9-4, 13~16, Sept. 2009.

[11] G. K. Tran, K. Sakaguchi, K. Araki, "Wireless mesh network performance: MIMO two-way relay vs. CSMA/CA based protocols," Proc. IEEE Personal, Indoor Mobile Radio Commun. (PIMRC '09), Sept. 13-16 2009.

[12] G. K. Tran, K. Sakaguchi, K. Araki, "Network simulator implementation of 1D MIMO network coding and performance comparison with CSMA/CA," Proc. IEEE Int. Conf. on Info., Commun. and Sig. Proc., (ICICS), Dec. 2009.

[13] G. K. Tran, K. Sakaguchi, K. Araki, "An efficient retransmission scheme for MIMO two-way relay network employing network coding," IEEE 71st VTC-Spring, May 2010.

[14] N. Kusashima, I. Garcia, K. Sakaguchi, K. Araki, S. Kaneko, Y. Kishi, "Fractional base station cooperation cellular network", Proc. IEEE Int. Conf. on Info., Commun. and Sig. Proc., (ICICS), Dec. 2009. [15] K. Mizutani, T. Miyamoto, T. Kanno, K. Sakaguchi, K. Araki, "Hardware prototype for two-way multi-hop relay network with MIMO network coding," Proc. IEEE Vehicular Technology Conference (VTC2010-Spring), Taipei, Taiwan, 16-19 May 2010 (Accepted).

[16] K. Mizutani, K. Sakaguchi, K. Araki, "Network synchronization for two-way multi-hop relay networks with block modulation," Proc. IEEE Vehicular Technology Conference (VTC2010-Spring), Taipei, Taiwan, 16-19 May 2010 (Accepted).

[17] N. Lertwiram, K. T. Gia, K. Mizutani, K. Sakaguchi, K. Araki: "MIMO radio propagation measurement for two-hop relay network on L-shaped corridor with network performance analysis," Proc. IEEE Vehicular Technology Conference (VTC2010-Spring), Taipei, Taiwan, 16-19 May 2010 (Accepted).

[18] K. Sakaguchi, "The Protected Broadcast Channel," Presented at IEEE Int. Conf. on Info., Commun. and Sig. Proc., (ICICS), Dec. 2009.

[19] M. Arai, K. Sakaguchi, K. Araki, T. Sotoyama, "Theoretical analysis of base station cooperation MIMO channel by using eigenvalue theory of Wishart matrix," IEEE Int. Symp. Antennas and Propagation, (ISAP), Toronto, Canada, July 2010 (Submitted).

Domestic Conferences

[20] H. Shiozaki, T. Nasu, K. Araki, "Design and measurement of harmonic rejection direct sampling mixer," IEICE Tech. Rep., vol. 109, no. 155, SR2009-26, pp. 25-30, July 2009 (In Japanese).

[21] R. Ramamonjison, J. Lee, K. Sakaguchi and K. Araki, "Optimal Node Placement and Power Allocation in MIMO Two-way Multihop Networks," IEICE Tech. Rep., vol. 109, no. 440, RCS2009-285, pp. 155-160, March 2010.

[22] N. Lertwiram, T.G. Khanh, K. Mizutani, K. Sakaguchi and K. Araki, "Propagation measurement of MIMO relay network in strong shadowing indoor environment at 5 GHz band," IEICE Tech. Rep., vol. 109, no. 440, RCS2009-286, pp. 161-166, March 2010.
[23] I. D. Garcia, K. Sakaguchi, K. Araki, "Partial protection coordinated beamforming for LTE-Advanced," IEICE Tech. Rep., vol. 109, no. 440, RCS2009-278, pp. 119-124, March 2010.

[24] N. Kusashima, I.Garcia, K. Sakaguchi, K. Araki, S. Kaneko, Y. Kishi, "User scheduling in cellular system with base station cooperation", IEICE Tech. Rep., vol. 109, no. 130, RCS2009-66, pp. 77-82, July 2009.

[25] N. Kusashima, I.Garcia, K. Sakaguchi, K. Araki, S. Kaneko, Y. Kishi, "User scheduling in Base station cooperation cellular network", IEICE Society Conf., Sep. 2009. [26] N. Kusashima, I.Garcia, K. Sakaguchi, K. Araki, S. Kaneko, Y. Kishi, "User combination selection method for base station cooperation multi-user MIMO", IEICE General Conf., Mar. 2010.

[27] N. Kusashima, I.D. Garcia, K. Sakaguchi, K. Araki, S. Kaneko, Y. Kishi, "Selection method for user combination in base station cooperation multi-user MIMO," IEICE Tech. Rep., vol. 109, no. 440, RCS2009-290, pp. 185-190, March 2010 (In Japanese).

[28] K. Sakaguchi, N. Kusashima, M. Arai, K. Araki, "Channel capacity of basestation cooperation multi-user MIMO based on block diagonalization," IEICE Tech. Rep., vol. 109, no. 305, RCS2009-142, pp. 55-60, Nov. 2009 (In Japanese).

[29] T. Le, Araki Kiyomichi, "Performance evaluation of 16QAM under PA nonlinear Distortions," Proc. IEICE Gen. Conf., Sep. 2009 (In Japanese).

[30] Y. Zhang, K. Araki "A Distortion predicting method for nonlinear power amplifier with memory effects in OFDM systems," Proc. IEICE Gen. Conf., Sep. 2009 (In Japanese).

[31] S. Tajima, N. Kusashima, S. Kaneko, Y. Kishi, K. Sakaguchi, K. Araki, "Deterioration of capacity due to propagation delay difference in base station cooperation," IEICE Tech. Rep., vol. 109, no. 440, RCS2009-289, pp. 179-184, March 2010 (In Japanese).
[32] D. Q. Duy, K. Araki, "Analysis of channel characteristic in indoor environment," Proc. IEICE Gen. Conf., Tohoku, Japan, Mar. 16-19, 2010.

[33] M. Yoshida, K. Araki, "Single RF front-end MIMO transceiver with parasitic antenna elements," Proc. IEICE Gen. Conf., Tohoku, Japan, Mar 16-19. 2010.

[34] J. Lee, G. K. Tran, K. Sakaguchi, K. Araki, "Partially cooperative relay in MIMO two-way relay network," Proc. IEICE Gen. Conf., B-5-57, Tohoku, Japan, Sept. 2009.

[35] G. K. Tran, K. Umebayashi, F. Ono, T. Fujii, K. Sakaguchi, "Performance analysis of mesh network introducing 2D MIMO network coding," IEICE Tech. Rep., vol. 109, no. 246, SR2009-67, pp. 105-111, Oct. 2009.

[36] K. Umebayashi, T. Fujii, G. K. Tran, F. Ono, K. Sakaguchi, "A study on spectrum sharing by cognitive MIMO mesh network," IEICE Tech. Rep., vol. 109, no. 246, SR2009-61, pp. 65-72, Oct. 2009.

[37] K. Mizutani, K. Sakaguchi, K. Araki, "MIMO-OFDM two-way multihop network and network Synchronization scheme," IEICE Tech. Rep., vol. 109, no. 61, SR2009-7, pp. 43-49, May 2009.

[38] K. Mizutani, T. Miyamoto, T. Kanno, K. Sakaguchi, K. Araki, "Multi-channel two-way multi-hop relay network hardware prototype," IEICE Tech. Rep., Vol. 109, No. 155, SR2009-32, pp. 61-67, July 2009.



[39] K. Mizutani, T. Miyamoto, T. Kanno, K. Sakaguchi and K. Araki: "Hardware prototype for two-way multi-hop relay network with network coding," IEICE Tech. Rep., Vol. 109, No. 246, SR2009-70, pp. 127-133, Oct. 2009.

[40] M. Arai, K. Sakaguchi, K. Araki, T. Sotoyama, "Derivation of analytical eigenvalues for basestation cooperation MIMO channel," IEICE Tech. Rep., vol. 109, no. 218, AP2009-115, pp. 73-78, Oct. 2009 (In Japanese).

[41] K. Sakaguchi, R. P. Wicaksono, K. Mizutani, K. G. Tran, "Wireless Grid to Realize Ubiquitous Networks with Wireless Power Supply," IEICE Tech. Rep., vol. 109, no. 442, SR2009-113, pp. 149-154, Mar. 2010 (In Japanese).

Standardization Contributions

[42] Tokyo Inst. Tech and KDDI, "Distributed Dynamic CoMP for LTE Advanced," 3GPP RAN1 TDoc R1-094285, Oct. 2009.

[43] Tokyo Inst. Tech, "Impact of Explicit Feedback Quantization on MU-MIMO JT-CoMP System-level Performance" 3GPP RAN1 TDoc R1-095018, Nov. 2009.

[44] Tokyo Inst. Tech, "Hybrid feedback and precoding for MU-MIMO CoMP," 3GPP RAN1 TDoc R1-101290, Feb. 2009.

Awards

Special Technical Award in Software Radio, IEICE Technical Committee on Software Radio, May 2009 (Awarded paper: Keiichi Mizutani, Tran Gia Khanh, Kei Skaguchi, Kenji Oishi, Ken-ichi Kamada, Shusaku Shimada, Fumie Ono and Kiyomichi Araki: "Cognitive MIMO Mesh Relay Node at 950MHz Band," IEICE Tech. Rep., vol. 108, No. 172, SR2008-31, pp. 87-94, July 2008.)

SUZUKI-FUKAWA LAB

Transactions

[1] S. Suyama, H. Suzuki, K. Fukawa, and L. Zhang, "Iterative multiuser detection with soft decision-directed channel estimation for MC-IDMA and performance comparison with chip-interleaved MC-CDMA, " *IEICE Trans. Commun.*, vol.E92-B, no.5, pp.1495-1503, May 2009.

[2] B. Pitakdumrongkija, K. Fukawa, S. Suyama, H. Suzuki, and A. Umi, "Precoding technique for minimizing BER of MIMO-OFDM system

employing MLD under multicell co-channel interference," *IEICE Trans. Commun.*, vol.E92-B, no.5, pp.1573-1581, May 2009.

[3] F. Lisheng, K. Fukawa, H. Suzuki, and S. Suyama, "MAP receiver with spatial filters for suppressing cochannel interference in MIMO-OFDM mobile communications," *IEICE Trans. on Communi.*, vol. E92-B, no. 5, pp. 1841-1851, May 2009.

[4] S. Suyama, H. Suzuki, K. Fukawa, and J. Izumi, "Iterative receiver employing phase noise compensation and channel estimation for millimeter-wave OFDM systems," IEEE Journ. on Selct. Areas in Communi., pp. 1358-1366, vol. 27, no. 8, Oct. 2009.

[5] B. Pitakdumrongkija, K. Fukawa, H. Suzuki, and T. Hagiwara, "MIMO-OFDM precoding technique for minimizing BER upper bound of MLD," *IEICE Trans. Commun.*, vol. E91-B, no. 7, pp. 2287-2298, July 2008.

[6] S. Suyama, J. Onodera, H. Suzuki, and K. Fukawa, "Performance comparison of OFDM and SC-FDE employing decision-directed phase noise compensation in 60-GHz millimeter-wave systems," *Global Symposium on Millimeter Waves*, pp. 1-4, Apr. 2009.

[7] S. Suyama, H. Adachi, H. Suzuki, and K. Fukawa, "PAPR reduction methods for eigenmode MIMO-OFDM transmission," *IEEE Vehic. Tech. Conf.* in Barcelona, Spain, pp.1-5, Apr. 2009.

[8] S. Suyama, J. Onodera, H. Suzuki, K. Fukawa, "Decision-directed phase noise compensation for millimeter-wave single carrier transmission systems with frequency-domain equalization," *EuWiT (EuMW2009)*, pp. 9-11, Sep. 2009.

[9] L. Zheng, J. Woo, K. Fukawa, and H. Suzuki, "Low-complexity algorithm for log likelihood ratio in coded MIMO-OFDM communications," *IEEE Globecom 2009*, Honolulu, Nov. 2009.

[10] S. Umeda, S. Suyama, H. Suzuki, and K. Fukawa, "PAPR reduction method for block diagonalization in multiuser MIMO-OFDM systems," *NTU-Tokyo Tech Joint Student Workshop 2009*, Nanyang Technological University, Singapore, Dec. 11, 2009.

[11] Y. Miyai, S. Suyama, H. Suzuki, and K. Fukawa, "Experimental evaluation of decision-directed phase noise compensation for millimeter-wave single carrier systems," *NTU-Tokyo Tech Joint Student Workshop 2009*, Nanyang Technological University, Singapore, Dec. 11, 2009.

Domestic Conference

[12] J. Shikida, S. Suyama, H. Suzuki, and K. Fukawa, "Iterative Multiuser Detection for MIMO-OFDM IDMA," *IEICE Tech. Rep.*, RCS2009-42, June 2009. [13] J. Shikida, S. Suyama, H. Suzuki, and K. Fukawa, " Iterative Joint-Processing of Multiuser Detection and Channel Estimation for MIMO-OFDM IDMA," *IEICE Tech. Rep.*, RCS2009-69, July 2009.

[14] H. Ishibashi, H. Suzuki, K. Fukawa, and S. Suyama, " Quadrature Coherent Detector Using Real Zeros," *IEICE Tech. Rep.*, RCS2009-76, July 2009.

[15] S. Suyama, H. Suzuki, and K. Fukawa, "Research and Development Platform for Software Defined Radio," *IEICE Tech. Rep.*, SR2009-25, July 2009.

[16] S. Umeda, S. Suyama, H. Suzuki, and K. Fukawa, " PAPR Reduction Method for Multiuser MIMO-OFDM Systems with Block Diagonalization," *IEICE Tech. Rep.*, RCS2009-103, August 2009.

[17] H. Ishibashi, S. Suyama, H. Suzuki, and K. Fukawa, "Real Zeros Quadrature Coherent Detector," *IEICE Society Conf.*, B-5-2, September 2009.

[18] J. Shikida, S. Suyama, H. Suzuki, and K. Fukawa, "Performance of Iterative Joint-Processing Receiver for MIMO-OFDM IDMA," *IEICE Society Conf.*, B-5-37, September 2009.

[18] S. Umeda, S. Suyama, H. Suzuki, and K. Fukawa, " Effect of SLM in Block-Diagonal Multiuser MIMO-OFDM Transmission," *IEICE Society Conf.*, B-5-53, September 2009.

[19] H. Adachi, S. Suyama, H. Suzuki, and K. Fukawa, "Effects of PAPR Reduction and Nonlinear Amplification Distortion on Eigenmode MIMO-OFDM Systems with Large Number of Antennas," *IEICE Society Conf.*, B-5-64, September 2009.

[20] S. Suyama, J. Onodera, H. Suzuki, and K. Fukawa, "FPGA Simulator of Decision-Directed Phase Noise Compensation for Millimeter-Wave OFDM Systems," *IEICE Society Conf.*, B-5-138, September 2009.

[21] Y. Miyai, S. Suyama, H. Suzuki, and K. Fukawa, " Performance of Experimental System with Decision-Directed Phase Noise Compensation for Millimeter-wave SC-FDE Transmission," *IEICE Society Conf.*, B-5-139, September 2009.

[22] H. Suzuki, " Equalization, Interference Cancellation, and MIMO Transmission Technologies in Radio Communications," *IEICE Tech. Rep.*, RCS2009-149, November 2009.

[23] J. Shikida, S. Suyama, H. Suzuki, and K. Fukawa, " Iterative Receiver Employing Simplified Multiuser Detector for MIMO-OFDM IDMA Systems," *IEICE Tech. Rep.*, RCS2009-166, November 2009.

[24] Y. Miyai, S. Suyama, H. Suzuki, and K. Fukawa, " Experimental Evaluation of Decision-Directed Phase Noise Compensation for Millimeter-Wave Single Carrier Systems," *IEICE Tech. Rep.*, RCS2009-165, November 2009.